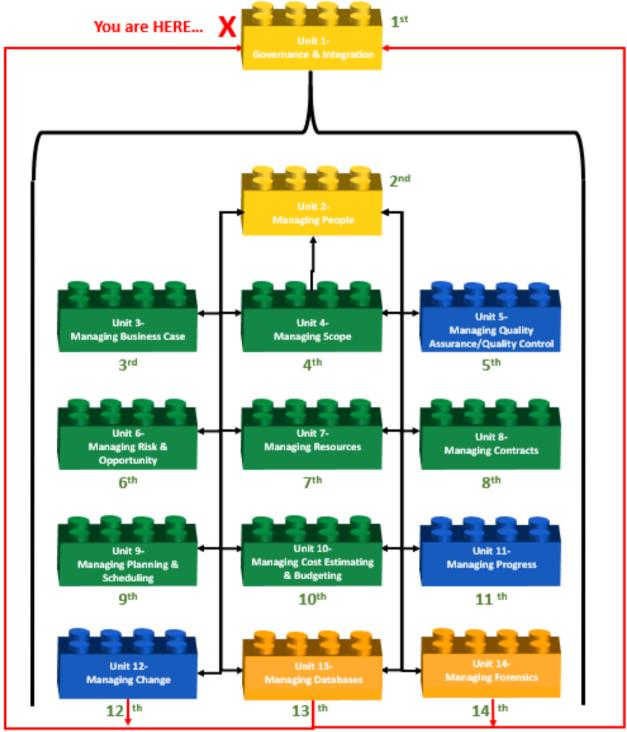
Researched and Compiled by the PTMC Team and Dr. Paul D. Giammalvo

1 UNIT 1- GOVERNANCE AND INTEGRATION



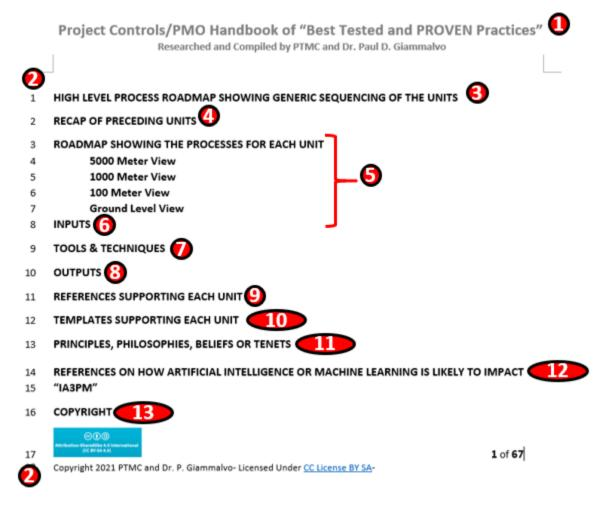
All Feedback Using Double Loop Learning (Argyris & Schon)

2 Figure 1- High-Level Process Map Showing Progress



Researched and Compiled by the PTMC Team and Dr. Paul D. Giammalvo

3 HOW IS THIS BOOK SET UP AND ORGANIZED?



5 Figure 2- How This Book Is Structured

- 6 As all graphics that are not self-explanatory will be explained below, the convention we have
- 7 adopted is to label the GRAPHIC or FIGURE with the first value (2) (the number of the FIGURE) and
- 8 the item it explains or refers to in the second number. (2.1) We follow this convention throughout
- 9 the book.

4

✓ (2.1) This book is based on 100+ years of combined "hands-on" experience doing projects 10 where our own money is on the line if the projects "succeed" or "fail" and growing frustration 11 with what appears to be a focus by professional societies and even individuals on generating 12 revenues from creating books not designed to help improve the "success" rates of project 13 delivery, but on providing the base for yet another exam-based certification. This book is the 14 opposite. A selected group of EXPERIENCED practitioners who, like us, have "skin in the game" 15 if our projects succeed or fail, have RESEARCHED "best tested and PROVEN" practices, tools, 16 and techniques based on our first-hand experience, have proven to CONSISTENTLY produce 17 18 superior results.



Researched and Compiled by the PTMC Team and Dr. Paul D. Giammalvo

- (2.2) Because this is a "Living Document," we fully expect and, in fact, encourage other like-19 ✓ 20 minded practitioners, who, through their personal experiences, know of "best tested and 21 proven" practices and are willing to share them, to do so. To make this easy to do, we have provided line-item numbers to help you identify where any changes, additions, or modifications 22 you are proposing should appear. 23
- 24 ✓ (2.3) Somehow, it appears as though many people seem to have forgotten or never fully 25 realized that "integrated asset, portfolio, program, and project management" is nothing more than a series of PROCESSES. And that those processes, when integrated, are nothing more than 26 27 a DELIVERY SYSTEM to "create, acquire, expand, upgrade, repair, maintain and eventually dispose of ORGANIZATIONAL ASSETS. Neither projects nor the people who manage them lie at 28 the "center of the universe." We are just another "cog in the wheel." 29
- 30 ✓ (2.4) Because project management is a SYSTEM, and the PROCESSES that go into this system are all linked to one another, a major focus in this book is going to be on HOW and WHY the 31 processes are linked to one another. Very few of the books on project management talk about 32 HOW or WHY we execute the processes in any sequence or order, and we will try to explain that 33 34 to you. However, we also advocate for a "Lego Block" approach providing SCALABILITY, ADAPTABILITY, and FLEXIBILITY in how and when the processes and the associated tools & 35 36 techniques are implemented.
- (2.5) One of the reasons we believe PMI's PMBOK Guide failed is the processes were of such a 37 high level that they were, for all intents and purposes, worthless to try to apply, which many people tried, despite PMI's claims that the PMBOK is not a process roadmap, but a Body of Knowledge, but have tried to use it as one anyway. This book addresses the need for a "how to do it" "process road map." Having been in the training and consulting business for going on 30 years, the one question our clients have all asked is, "HOW DO WE DO THIS?" While this book focuses on the processes, the primary focus is on **HOW TO SELECT AND USE THE TOOLS AND TECHNIQUES OF OUR CRAFT OR TRADE**. If you know which tool or technique to use and are COMPETENT at using that tool or technique, how much does it matter on what project you use that tool or technique? To address this need, we take the level of granularity down to "where the rubber meets the road, where we actually apply the tools and techniques to accomplish work. As our background is in engineering and construction, we will use examples from engineering and construction intending to provide you with enough knowledge and understanding that you can ADAPT or ADOPT what we are showing to your specific application. Each tool and technique has been shown as a LEGO BLOCK to provide FLEXIBILITY, SCALABILITY, and ADAPTABILITY. Using this analogy, we encourage people that once you have learned HOW and WHEN to use each tool and technique, it is up to your imagination to INNOVATE, figuring out how BEST or BETTER to use them for YOUR projects.
- 55 ✓ (2.6) As this is a process-based model, we provide you with a checklist of what our 100+ years of 56 experience have shown us are necessary to execute each process successfully. Because the 57 CONTEXT is so important, your inputs may or may not be the same, but it at least gives you a



38

39

40

41

42

43 44

45

46 47

48

49

50

51

52

53

Researched and Compiled by the PTMC Team and Dr. Paul D. Giammalvo

- STARTING POINT. Think of this book as a COOKBOOK with RECIPES that you can ADAPT to your own tastes and the size of your family or clients.
- 60 🗸 (2.7) The heart of this book revolves around how to use the Tools and Techniques. Unlike most books being published, the focus is on which tools and techniques have been proven to work for 61 each PROCESS and how to USE them appropriately and correctly. Having come up through the 62 trades, if a carpenter knows WHEN and HOW to use the tools in his/her toolbox, does it really 63 64 matter if he/she is building a birdhouse, a doghouse, a mansion, or the Burj Khalifa? We believe this is where PMI's PMBOK has FAILED, with too much focus on the PROCESSES (ITTOs) but at 65 66 too high a level to be useful and not enough focus on WHAT Tools & Techniques to use, WHEN, 67 and HOW to use each of them.
- (2.8) As Stephen Covey told us to "begin with the end in mind," we've spent a lot of time and
 effort RESEARCHING what really WORKS, and just like in the cookbooks, we have provided "best
 in class" examples of what your OUTPUTS should look like IF you have done a good job
 demonstrating that you KNOW and UNDERSTAND HOW and WHEN to use those Tools and
 Techniques.
- (2.9) Because there is no shortage of what we call "Bloviating Poohbahs," especially on Linked
 In, who have no shortage of OPINIONS with nothing to back them up, what we have written
 represents not only what we have learned in the "School of Hard Knocks" about what works and
 what doesn't but, consistent with the "Scientific Method" we have provided supporting
 evidence that not only have these "best tested and proven" approaches worked for us, but also
 have worked for others.
- 79 ✓ (2.10) While there are no shortages of templates floating around the internet when doing our research, we chose COMPLETE SETS of fully integrated templates that have been tested in the marketplace, including in courts of law. Selecting "ad hoc" templates that look nice but have never been used and tested in the marketplace is foolish.
- (2.11) As a little bit of a "poke in the eye" to PMI and their move towards a PRINCIPAL-based
 PMBOK Guide 7th Edition, we have included a section showing just how futile and useless this
 approach is. Not only do most of the "principals, philosophies, beliefs and tenets" associated
 with Integrated Asset, Portfolio, Program, and Project Management apply to general or
 operations management, but many of them only serve to highlight the weaknesses underlying
 so many project "failures."
- (2.12) Whether we like it or not, artificial intelligence and machine learning are already starting
 to impact the practice of Integrated Asset, Portfolio, Program, and Project Management
 (IA3PM), and we need to start preparing NOW for this inevitability and for those who truly are
 "LEADERS," (rather than merely "Bloviating Poohbah's) need to shape how it evolves.
- (2.13) Lastly, as all the research for this book came off the internet, neither we (nor anyone else) have any rights to claim OWNERSHIP for any of it. All of what we share came from "open-source" publications, or we received permission from the owner to publish. Therefore, neither we nor anyone else SHOULD be charging for what is, in effect, COMMON KNOWLEDGE. This is why we are publishing the CONTENT we have compiled AT NO COST under Creative Commons



Researched and Compiled by the PTMC Team and Dr. Paul D. Giammalvo

License BY (Attribution) and SA (Share Alike). Our "added value" contribution will remain to continue researching, compiling, and keeping the CONTENT updated and current.



Attribution-ShareAlike 4.0 International (CC BY-SA 4.0)

This is a human-readable summary of (and not a substitute for) the license. Disclaimer.

You are free to:

Share — copy and redistribute the material in any medium or format



Adapt — remix, transform, and build upon the material for any purpose, even commercially.

The licensor cannot revoke these freedoms as long as you follow the license terms.

Figure 3- Creative Commons License BY SA

- To cite anything you like from this book properly using <u>APA format</u>:
- "Giammalvo, Paul D., and PTMC, (2021) Identify Unit, Line Items, Figure Number(s) Under
- 103 Creative Commons License BY SA v 4.0." We recommend that anyone writing papers learn how
- to use the CITEFAST app to cite anything from this book (or any other source).

✓ What is PTMC's Business Model?

- So, what is our business model? We do not believe we need yet ANOTHER exam-based
- 107 certification. Our primary interest lies in DEVELOPING and ASSESSING COMPETENT
- practitioners. This book EVOLVED from the workshops we have developed over the past 30+
- years and now serves as the primary textbook for our 6-month-long graduate-level
- 110 COMPETENCY DEVELOPMENT courses. Suppose you want to learn WHEN and HOW to use
- these tools and techniques and need a MENTOR to help you develop or adapt them for use in
- YOUR industry or business. In that case, we are available as MENTORS and CONSULTANTS to
- help you become MASTER PRACTITIONERS, evidenced by what you can and have done, not just
- by the ability to pass multiple-choice exams.



98 99

100

Researched and Compiled by the PTMC Team and Dr. Paul D. Giammalvo

While we provide access to and the ability to READ and USE this document free of charge because it costs money to create and maintain this website and keep the content updated, if you want to DOWNLOAD the document and be able to PRINT IT, COPY IT, and PASTE all or part of it, then you need to SUBSCRIBE.

As noted above, while this book is the CORE TEXTBOOK for our 6-month graduate-level COMPETENCY DEVELOPMENT COURSES, we can also provide a course on a single unit. Since we are focused on COMPETENCY DEVELOPMENT, we do not believe 2-, 3-, or 4-day courses are an effective means of transferring technology. For more information and pricing, contact Ms. Yani Suratman at yanisuratman@gmail.com or WhatsApp her at +6281-6187-3992.

INTRODUCTION TO UNIT 1- GOVERNANCE AND INTEGRATION:

There is no shortage of research showing that project management is not working the way it could or should. All one has to do is read the morning paper or watch CNN to see examples of yet another project running late and/or over budget.

Likewise, there is no shortage of evidence that for well over 6000 years, humans have been "initiating, planning, executing, controlling and closing projects" in construction, medicine, entertainment, and new product development, so wouldn't you think that in 6000+ years, we should have learned enough lessons to know how to prevent project failures?

So what can or should we do to fix what is broken? The first step is to admit to the facts:

- The propensity for humans to "initiate, plan, execute, control, and close" projects is part of
 the human psyche- something that sets us apart from the lesser animals. Humans have
 always been doing projects; we do projects now, and there is no reason to believe we will
 not continue to do projects well into the future.
- O IF we would take the time to STUDY and UNDERSTAND the LONG history of project management in general but more specifically, "Agile," whether disciplined, agnostic, or any other combination or permutation, is nothing more than the same "trial and error" method used by our Neanderthal ancestors 300,000 years ago to tame fire and the same way used 6000 years ago to invent the wheel, and the same method given the name of the "Scientific Method" around the 11th Century and which for the past 1000 or so years, has brought us hundreds of thousands of new products and services, including the telephone (Bell), the lightbulb (Edison) and penicillin (Fleming).
- Projects are nothing more than a DELIVERY system designed to "create, acquire, expand, update, repair, maintain and eventually dispose of ORGANIZATIONAL ASSETS.
- Project Management is PROCESS-based, and those processes are unique to the specific type of project and the sector they are being applied to. For example, assuming we can all agree that flying a commercial jet from City A to City B, removing an inflamed appendix, and



Researched and Compiled by the PTMC Team and Dr. Paul D. Giammalvo

- designing and constructing a bridge are all projects. At the very highest levels, they are 153 "initiated, planned, executed, controlled, and closed," but the deeper we drill down into the 154 155 processes, the more unique and application-specific the processes become.
 - o There are no "tools or techniques" that are "unique" only to project management. All the tools and techniques used in project management originated hundreds, if not thousands, of years ago. Most of them evolved and were documented during the 17th and 18th century
 - o The same truth applies to the principles. The fundamental principles or tenets applicable to General, Asset, and Operations Management also apply to Project Management. The ONLY meaningful differentiator between PROJECTS, PROGRAMS, and OPERATIONS is that projects have a defined finish at the outset. Programs and Operations have NO PREDETERMINED FINISH date.
 - o The "root cause" reasons for continually failing projects have been well researched and documented by many credible sources quoted in this book, yet we continue to ignore them.

Purpose/Objective of the book 167

156

157

158 159

160 161

162 163

164

165 166

- As this book is designed to support YOUR EFFORTS in developing and assessing YOUR 168 COMPETENCY or the competency of those in your team or organization, in APPLIED "Integrated 169 Asset, Portfolio, Program and Project Management, (IA3PM), the layout and the structure is 170 171 based on research done to identify the "best tested and PROVEN PRACTICES," meaning that 172 unlike PMI's PMBOK Guide (that advocates those processes used on "most projects most of the 173 time" or "average" practices) or AACE's RECOMMENDED Practices, this book focuses less on the PROCESSES (which we already know are context or application-specific) and more on the "Tools 174 175 and Techniques."
- The thinking behind this focus on "HOW to Do It" is based on the primary author's 30 years as a 176 Union tradesman, from apprentice to journeyman to master builder, before becoming an 177 academic. Think about it. IF a carpenter (or any other tradesperson) knows which tool to use 178 179 and how to use it, does it matter if he/she is building a house, a fine piece of furniture, a bridge, 180 or the Burj Khalifa? If you can master HOW and WHEN to use the tool or technique, does it matter what you use that tool to accomplish 181
- Thus, this book will focus on what tools/techniques are used as part of each process and HOW 182 TO USE THAT TOOL, as it is normally and customarily applied for that process. 183
- 184 This book includes a complete literature review of:
 - Association for the Advancement of Cost Engineers (AACE) Total Cost Management Framework (TCMF)1
 - o Guild of Project Controls Competency-Based Certification Program (GPC)2

² Guild of Project Controls 5 Level, 4 Track Certification- http://www.planningplanet.com/guild/certification



185

186

¹ AACE's Total Cost Management Framework- https://web.aacei.org/resources/publications/tcm

Researched and Compiled by the PTMC Team and Dr. Paul D. Giammalvo

- o Global Alliance for Program and Project Standards (GAPPS)3
- o International Labor Organizations (ILO) "Regional Competency Standards"4
- 190 O PMI's 2015 version of the "PMP Exam Content Outline" (PMI)5
- 191 O PMI's 2020 version of the PMP Exam Content Outline."6
- 192 o PRAXIS Framework7
- o The Institute of Asset Management (PAS 55 and ISO 55000)8
- Our company's in-house Competency Assessment Program (PTMC-CAP) is a derivative that evolved from the Guilds and Trade Unions, so we rely heavily on the International Labor Organization's (ILO) "Model Regional Competency Assessment" when designing our programs.
- 198 Given that Integrated Asset, Portfolio, Program, and Project Management is PROCESS BASED and
- 199 given that many of the "Best Tested and Proven" TOOLS and TECHNIQUES apply to more than one
- 200 process, we will present the tool and technique used by the PROCESS it is most often associated
- 201 with and shows how to use it for that purpose, but at the same time, will note the same
- 202 tool/technique can be and often is used for other processes. OTHER processes. This is especially
- 203 true of the tools & techniques shown in Unit 5- Managing QA-QC and Unit 6- Managing Risk &
- 204 **Opportunity**.
- 205 Figure 6 below provides this book's "big picture" perspective. Unit 1—Governance and Integration
- 206 focuses on the process maps and takes a "top-down" approach.
- 208 Once we have developed an understanding of the processes, including where to find more
- 209 information on them, as we get into each of the remaining units, the focus will change from
- 210 learning "what the process is" to "how to use the tools and techniques to support or execute that
- 211 process."

207

- 213 Another driver behind the importance of this book is to understand and appreciate that as we
- 214 move towards the application of Artificial Intelligence (AI), Automation, and Modularization to all
- 215 aspects of project management, the more we are going to require STANDARDIZATION not only in
- 216 terminology but more importantly, in the various processes and coding structures. Without
- 217 standardization, both the process and the codes, the different "Apps" will be unable to exchange
- 218 data.

⁸ The Institute of Asset Management https://theiam.org/about-us/



³ Global Alliance for Program and Project Standards "Tools for Assessment" https://globalpmstandards.org/tools/tools-for-assessment/

⁴ NOTE from Author- Before you start reading this Unit, you would be advised to watch this 10 minute videohttps://www.youtube.com/watch?v=pLuMX 9WVFg

⁵ PMI 2015 Exam Content Outline is No longer available

⁶ PMI 2020 Exam Content Outline https://www.pmi.org/-/media/pmi/documents/public/pdf/certifications/pmp-examination-content-outline.pdf was not used as PMI has switched from a PROCESS to a PRINCIPLE based BoK.

⁷ PRAXIS Framework- https://www.praxisframework.org/en/method/process

Researched and Compiled by the PTMC Team and Dr. Paul D. Giammalvo

219 ✓ A Brief History-

- 220 As we can see in Figure 13, this is an ASSET CENTRIC model, first popularized by Esso or Diamond
- 221 Shamrock Oil around the mid-1950s (based on verbal statements from credible "old-timers") and
- 222 attesting to the fact it WORKS is still in use today, 65+ years later, by all the major International and
- 223 nearly all National Oil companies. However, the concept of PROJECTS as a DELIVERY SYSTEM to
- 224 "create, acquire, update, expand, repair, maintain and eventually dispose of ORGANIZATIONAL
- 225 ASSETS almost surely dates back hundreds if not thousands of years.

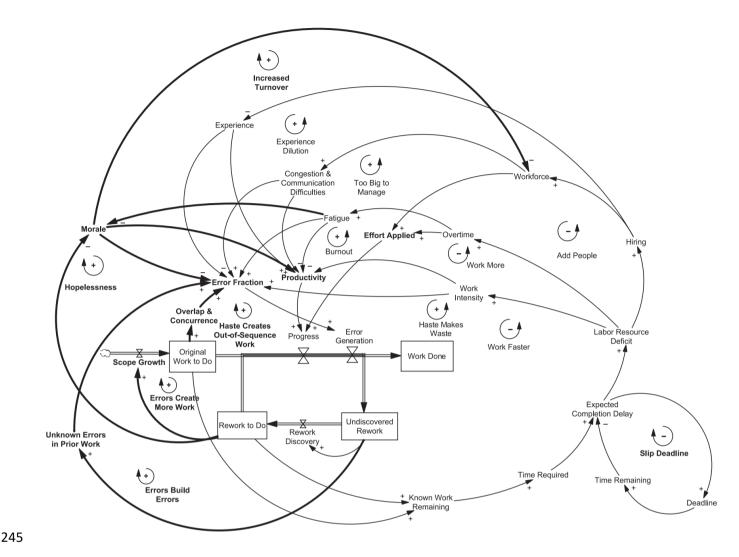
226

- 227 This model focuses on creating ASSETS to solve problems or exploit opportunities, with PROJECTS
- 228 being nothing more than a DELIVERY SYSTEM designed to "create, update, expand, upgrade,
- 229 upgrade, repair, maintain and eventually dispose of ORGANIZATIONAL ASSETS. Thus, the ASSET
- 230 solves the problem or creates value, not the project.
- 231 To help communicate as clearly and effectively as possible, the numbers shown below in RED
- 232 TYPEFACE (N) correspond to the graphic by referencing the GRAPHIC NUMBER (1) followed by the
- 233 Number from that graphic explaining that component. (Graphic number (i.e. (1) followed by the
- 234 COMPONENT or ELEMENT number (1.1), (1,2), (1.3), etc.

- 236 This convention applies to all future graphics that contain components that require further
- 237 narrative explanation. Supplemental or supporting graphics may well explain the tool/technique
- 238 and how to use or apply it in the unit's context and the processes associated with that unit.
- 239 Remember that the same tool or method can be (and often is) used on more than techniques while
- 240 producing different outputs or results.
- 241 One final cautionary note: as we start to get into ever more complex relationships, we want to
- 242 remind you that because projects are "complex, dynamic, adaptive" systems, what these
- 243 relationships between the different Units look like what is shown in Figure 4, appreciating that what
- 244 we are showing is a simplified version of the real or true interactions between these units.



Researched and Compiled by the PTMC Team and Dr. Paul D. Giammalvo



246 Figure 4- Systems Dynamics Model Showing the TRUE or REAL "Logic" in Project Management

Figure 4 has been shown as a reminder that the logic illustrated here is only a fraction of the real or true logical relationships, which helps explain one of the limitations of popular software such as MS Project or Oracle's Primavera P6 to portray the workflow realistically and that is none of those programs allow the use of those pesky FEEDBACK LOOPS which we show in all our graphics but only conceptually. What we fail to show but remain there nonetheless are the facts that these feedback loops can have both a compounding effect (making the impact greater than the sum of the parts or may have a dampening effect, hiding or masking the impacts. For more on this, see Simpson's Paradox, which we cover in <u>Unit 13- Managing Databases</u>.

✓ The Four Levels of Strategic Decision Making Defined

Given the confusion caused by many who claim that project managers make strategic decisions, this book is based on research that originated with Sun Tzu 2500 years ago and has been reaffirmed over the years by Field Marshal Carl von Clausewitz and Helmuth von Moltke. It shows that in any



Researched and Compiled by the PTMC Team and Dr. Paul D. Giammalvo

259 organization, there are four levels of strategic decision-making.

260

- 261 This model was recognized for project management around 1985 by R. Max Wideman, and informal
- 262 research done by our company over the past 30 years on our Fortune 500 clients indicates that this
- 263 model remains just as valid today as it was 2500 years ago when Sun Tzu first published it, validated
- 264 again in 1985 by Max and still useful today in most organizations. All we can do is urge you to look
- 265 at your organization to see if this is or is not valid, and if not, what strategic decision-making model
- 266 are you using?
- 267 This will be explored in more detail when we get into —Managing People, but as we progress through
- 268 the process maps, we must understand who these 4 "actors" or "actresses" are and what roles and
- 269 responsibilities they have in our story. It also raises the question of those who claim that project
- 270 managers make strategic decisions consistent with the "scientific method" tenets to prove these
- 271 claims. Consistent with the tenets of the "Scientific Method," where is your proof to support your
- 272 claims?
- 273 **(5.1)- GRAND STRATEGY-**
- 274 At the 15,000-meter view, we can see that the "C-Level" actors are responsible for establishing
- the organization's "Grand Strategy. "Black's Law Dictionary defines "Grand Strategy" as "Entity
- planning of major goals and objectives. Essential corporate actions mapped to a comprehensive,
- long-term plan. Market, product, and organizational development tied to the acquisition,
- divestiture, diversification, joint ventures, and strategic alliances are all key factors in the
- objectives and the planning." For more on the topic of "Grand Strategy," we recommend this
- 280 2017 paper by Nina Silove, "Beyond the Buzzword: The Three Meanings of "Grand Strategy."
- 281 o (5.2)- STRATEGY-
- Investopedia defines "Strategic Management" as "the management of an organization's
- 283 RESOURCES (logistics) (Unit 7) to achieve its goals and objectives. Strategic management
- involves setting objectives, analyzing the competitive environment, analyzing the internal
- 285 organization, evaluating strategies, and ensuring that management rolls out the
- strategies <u>across the organization</u>."¹⁰ Note that in this document, the terms "RESOURCES" and
- 287 "ASSETS" are used synonymously, understanding the fundamental principle that it "takes assets
- to "create, acquire, update, expand, repair, and maintain new or existing assets"? Also,
- appreciate that what we refer to as "Asset Managers" are almost always FUNCTIONAL
- 290 managers? i.e., HR manages/controls Human Assets? Is finance responsible for the allocation of
- 291 Financial Assets? Engineering and IT manage Knowledge Assets? Keep that in the back of your
- 292 mind as you read this book.
 - (5.3)- GRAND TACTICS or OPERATIONS-

¹⁰ Investopedia Definition of "Strategic Management" (2020) https://www.investopedia.com/terms/s/strategic-management.asp



⁹ Black's Law Dictionary Online (N.D.) <u>https://thelawdictionary.org/grand-strategy/</u>

Researched and Compiled by the PTMC Team and Dr. Paul D. Giammalvo

Investopedia defines Operating activities as "the functions of a business causally related to providing its goods or services to the market. These are the company's core business activities, such as manufacturing, distributing, marketing, and selling a product or service. Operating activities will generally provide the majority of a company's <u>cash flow</u> and largely determine whether it is profitable."

In OWNER organizations, Operations Managers are genuinely the "stars" of the show. Why? Because it is operations that produce whatever products or services the company is in business to provide. IF you are a PROJECT MANAGER and want to be the "star" of the show, then you need to join a CONTRACTOR organization, where projects are PROFIT centers.

○ **(5.4)-TACTICS-**

294

295 296

297

298

299

300 301

302

303

304

305

306

307 308

309

310

311312

"Short-term, easily identifiable objectives. With simple goals set by the Operational or Asset Management level of management, the tactical goals are all bite-sized parts and parcels of the higher-level game plan. This level is primarily concerned with IMPLEMENTATION, and the personnel and other resources or assets employed here are technically proficient and capable. Junior officers and senior Non-Commissioned Officers manage combat. Securing and defending geographic points and persons or denying the same to the enemy are easily identifiable tactical goals. This level takes objectives within a battle." Doesn't this describe EXACTLY what project managers are responsible for? Deliver on time? Within Budget? No lost time injuries? No environmental or OSHA citations?

313 Consistent with the Scientific Method, until or unless someone can provide PROOF showing how

314 project managers are empowered to make STRATEGIC decisions, anyone trying to claim that project

315 managers are STRATEGIC is nothing more than "frauds, charlatans, or snake oil sales(wo)men."

316 People use buzzwords to sell their books with no grounding in reality.

https://en.m.wikiversity.org/wiki/What Is Strategy%3F Why Study Strategy%3F



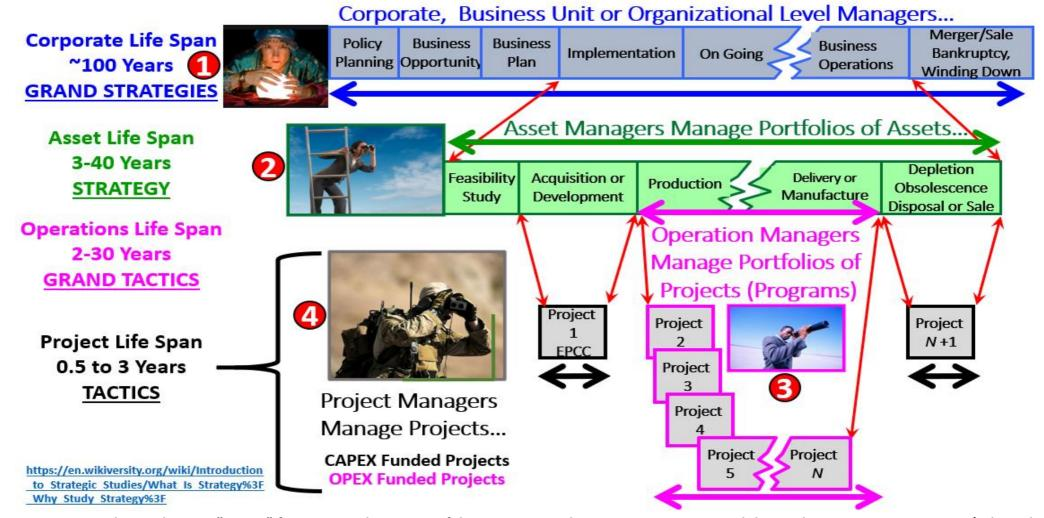
¹¹ Investopedia Definition of "Operations" (2020) https://www.investopedia.com/terms/o/operating-activities.asp

¹² Sauer Chris, Li Liu and Kim Johnston (2001) "Where Project Managers are Kings"

https://csbweb01.uncw.edu/people/rosenl/classes/OPS100/Where%20Project%20Managers%20are%20Kings.pdf

¹³ An Introduction to Strategic Studies (N.D.)

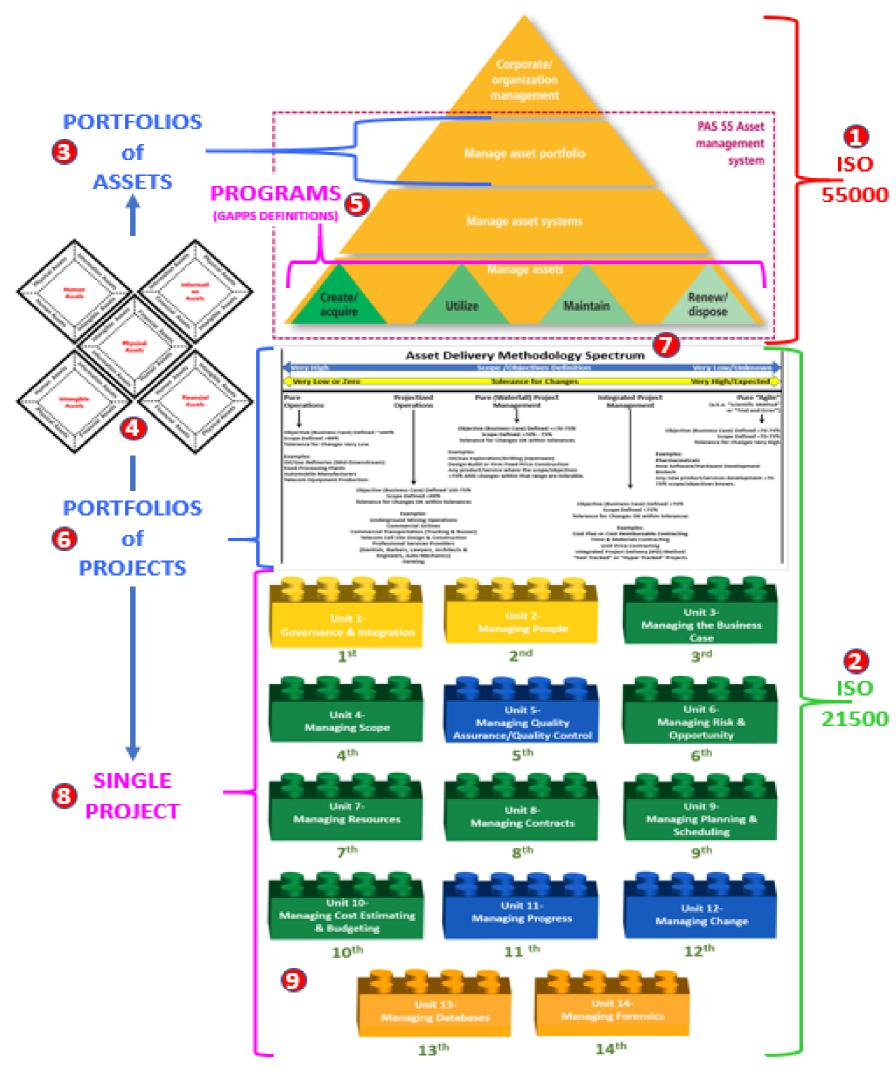
Researched and Compiled by the PTMC Team and Dr. Paul D. Giammalvo



- Figure 5- Introducing the Four "Actors" for Integrated Asset, Portfolio, Program, and Project Management and their Roles- 15,000 Meter View. (Adapted
- 318 from published work of Max Wideman, circa 1985, Used with permission



Researched and Compiled by the PTMC Team and Dr. Paul D. Giammalvo



- 319 Figure 6- Fully Integrated Asset, Portfolio, Program, and Project Management Process Map: 10,000 Meter View
- 320 NOTE: This graphic has been set up for printing/plotting on B3 paper (364 mm X 514 mm or 14.33 inches X 20.24 inches)



Researched and Compiled by the PTMC Team and Dr. Paul D. Giammalvo

- 322 The numbers are shown below in **RED TYPEFACE (N)**, corresponding to the graphic shown in **Figure**
- 323 (6.1) ISO 5500:2018-
- 324 ISO 55000 evolved from British Standards PAS 55.1 and PAS 55.2. The PAS Asset Standards were
- 325 developed by a consortium of 50 organizations from 15 different industry sectors in 10 countries.
- 326 They have been adopted and applied in most industries, public and private sectors, and different
- 327 regulatory regimes, cultures, and environments. Benefits from these implementations range from
- 328 "it provided a structured basis for coordinating all our efforts into a common, business-prioritized
- 329 direction" to very substantial bottom-line performance gains.
- 331 Because PAS 55 is publicly available and because PAS 55 and ISO 55000 cover the same topics,
- 332 consistent with the principles underlying this publication by selecting only those "best tested and
- 333 proven" practices freely available on the internet, these are the graphics we have incorporated into
- 334 this document- PAS 55 Part 1- Specification for the optimized management of physical assets-
- 335 and PAS 55 Part 2- Guidelines for the Implementation of PAS 55- ISO 55000:2014 and 55000:2018
- 336 provides an overview of asset management, its principles and terminology, and the expected
- 337 benefits from adopting asset management. ISO evolved from British Standards PAS 55.1 and PAS
- 338 55.2

347

356

- 339 ISO 55000:2014, the "2nd Generation" of PAS 55, can be applied to all types of assets and by all
- 340 types and sizes of organizations.
- 341 "The ISO 55000 series comprises the three standards in asset management—ISO 55000, ISO 55001,
- 342 and ISO 55002. When used together, the three standards provide a framework and guidelines for
- 343 developing an integrated and effective asset management system. Such a system includes both
- 344 tangible and intangible assets. These standards were developed over several years to create a
- 345 universal standard in asset management systems." For a 10-minute video explaining the asset
- 346 management process, go HERE.
- 348 **(6.2) ISO 21500:2012**
- 349 ISO 21500:2012 guides project management and can be used by any organization, including public, private,
- 350 or community organizations, and for any type of project, irrespective of complexity, size, or duration.
- 351 ISO 21500:2012 provides a high-level description of concepts and processes considered to form
- 352 good project management practice. Projects are placed in the context of programs and project
- 353 portfolios; however, ISO 21500:2012 does not provide detailed guidance on managing programs
- and project portfolios. Topics about general management are addressed only within the context of
- 355 project management.
- 357 ISO 21500:2012 was just replaced with ISO 21502:2020 and is even worse than 21500, which was



Researched and Compiled by the PTMC Team and Dr. Paul D. Giammalvo

358 not widely accepted or adopted by project managers. <u>This article by Dr. Paul D. Giammalvo</u> explains 359 why it is flawed and should be replaced

√ (6.3) and (6.4) Portfolios of ASSETS- 5.000 Meter Perspective

361 The Business Dictionary defines an "Asset" to be: Figure 7 (6.3 and 6.4)- Portfolios of Assets

- "1. Something valuable that an 362 entity owns, benefits from, or uses 363 364 in generating income. 2. Accounting: Something that an 365 entity has acquired or purchased, 366 and that has monetary value (its 367 368 cost, book value, market value, or 369 residual value)."
 - o An asset can be (1) something physical, (TANGIBLE) such as cash, tools, machinery, inventory, land, and buildings, (2) or INTANGIBLE like an enforceable claim against others, such as accounts receivable, (3) a right, such as a copyright, patent, trademark, lease or (4) an assumption, such as goodwill. Assets can also be alive, like humans, livestock, or pets.
 - Assets are shown on their owners'
 balance sheets and are usually classified according to the ease with which they can be converted into cash.
- 384 We will explore this in more detail later, but notice that these ASSETS are owned and controlled by
- 385 "Line" or "Functional" managers? This becomes important when we understand the potential
- 386 impact the control and allocation of these usually scarce or limited ASSETS have on PROJECT
- 387 portfolios. Note that the term RESOURCES is also synonymous with ASSETS when used in this
- 388 context.

360

370

371

372373

374 375

376 377

378

379

380

381

382

383

- 389 Lastly, the Business Dictionary defines "Asset Management" as "Prudent administration of
- 390 investable (liquid) assets, aimed at achieving an optimum risk-reward ratio." We will delve into this
- 391 in greater detail, especially in Unit 2—.

392 **√ (6.5) PROGRAMS- 1,000 Meter Level Perspective (Operational Level)**



16 of **66**

Physical

Researched and Compiled by the PTMC Team and Dr. Paul D. Giammalvo

- 393 Programs represent a thorny problem not uncommon in project management, trying to establish a
- 394 common LEXICON or VERNACULAR for Integrated Asset, Portfolio, Program, and Project
- 395 Management (IA3PM). This can be illustrated by visiting Max Wideman's Comparative Glossary of
- 396 Project Management Terms, where you will find 13 definitions for "Program" or "Programme."
- 397 Based on the research of Sergio Pelligrinelli, the Global Alliance for Project Performance Standards
- 398 (GAPPS) reaffirmed his research showing that there are four very different definitions for
- 399 "Program" and that not only did everyone swear their definition was the correct one, no one was
- 400 even willing to consider changing. Thus, we ended up with four generic descriptions.

Program	Type of Program					
Characteristic	Strategic Program	Operational Program	Multi-Project Program	Mega-Project		
General Purpose	Deliver assets and benefits that are directly linked to attaining the sponsoring organization's future state	Deliver assets and benefits that are critical to the sponsoring organization's day to day operations	Achieve synergies from projects with common traits such as shared resources, similar clients or product technology	Deliver a specific asset to the sponsoring organization		
Examples	New Oil, Gas or Mining Lease Development, New Software Program, Pilot TV Show, New Vaccine Development, Capacity Building, Sustainability	Scheduled/Preventive Maintenance, Shut Downs, Turn Arounds, Enhanced Oil Recovery, Software Updates & Patches, Health, Safety & Environmental Initiatives	Space Station, Oil Field or Mining Operations, TV Series after the pilot, Farming, Auto Repair Shop, Doctor/Dentist/Law Office, Any "Projectized Operations"	Anything NASA does, Most Infrastructure Projects, Disaster Recovery/Rebuilding, Mining Asteroids, Autonomous Machines		
Key Differentiating Feature	Link to a specific business goal or strategic initiative	Relative interdendence of constituent projects	Relative interdendence of constituent projects	Significantly larger than the sponsoring organization's typical projects		
Reason for Grouping Projects	Early results influence decisions about later projects	Minimize negative impact to ongoing operations	Benefits expected from synergy	So much larger than the organization's typical projects.		

401 Figure 8- Definitions of "Program" from GAPPS with Examples

- 402 Notice in Figure 8 that the demarcation lines between the definitions are porous and expansive
- 403 with grey fill. This indicates that other definitions are in use by some organizations that don't fit
- 404 neatly into any single existing category but cross boundaries and make things even more
- 405 complicated. The context or perspective may impact the terminology one might use. We may label
- 406 a much larger project for a CONTRACTOR as a MEGA-PROJECT, yet from the OWNER'S perspective,
- 407 he/she may mark it as a Strategic Program. So context and perspective matter, as do the relative
- 408 size and complexity. For this reason, given that project management is a BUSINESS undertaking, we
- 409 rely on credible Business Dictionaries whenever possible to define the terms we use in this book.

410 ✓ (6.6) and (6.7) Portfolios of PROJECTS



Researched and Compiled by the PTMC Team and Dr. Paul D. Giammalvo

- 411 Portfolios of Projects are the summation of 100% of the projects that any organization is "initiating,
- 412 planning, executing, controlling, or closing" at any given point in time. This portfolio may or may
- 413 not be part of a program, so be sure to be clear on those definitions.
- o For owners, projects fall into four generic categories, and all of them compete for scarce or limited resources (assets) that any organization has available.
 - Revenue Generating or "Top Line" Projects Sales and Marketing Initiatives, New Plant Construction (Capital Investment), or Mergers/Acquisitions/IPOs (New Market Penetration)
 - Cost Containment or "Bottom Line" Projects Reorganizations, Outsourcing,
 Enterprise Software Solutions, Process Reengineering, Project/Program/Portfolio
 Management Offices
 - Government-Mandated Projects SOX/BASIL II, Environmental Protection or Labor Law Compliance
 - Community Service or "Good Will" Projects designed to improve the image or credibility of the organization
- 426 While Contractors may also have the same categories of projects internally to the organization, as
- 427 projects are PROFIT CENTERS for Contractors, most of their projects will be revenue-generating
- 428 projects.

416

417

418

419 420

421

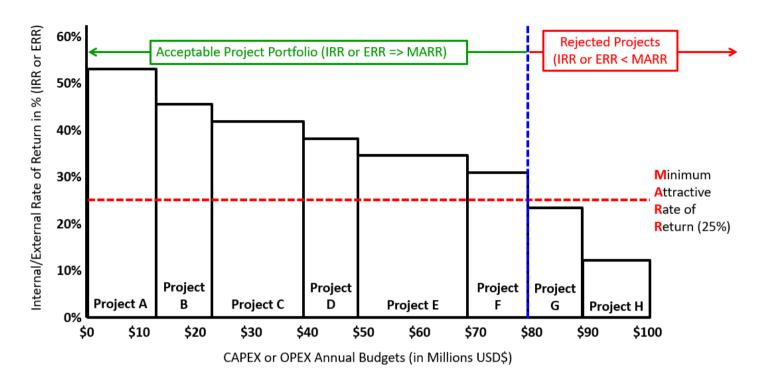
422

423 424

- 429 This vastly differs from owners for whom a project is either a cost or an investment center.
- 430 Owner organizations look at all the potential projects they can pursue in a year or other specific
- 431 period in time. They rank order all projects in terms of their Internal Rates of Return (IRR) or
- 432 Country Risk plus any other risk adjustments to give the risk-adjusted Return on Investment. The
- 433 example shown in Figure 3 shows that the Minimum Attractive Rate of Return (MARR) is equal to
- 434 the WACC + Risk Premium Adjustments. Only those projects that generate returns equal to or
- 435 greater than the MARR will be undertaken. Thus, Projects G and H will be deleted from the
- 436 portfolio. For more on this topic, see <u>Unit 3- Managing Business Case</u>, which will be explained in
- 437 detail, including the formulas. External Rates of Return (ERR) and select only those projects that
- 438 meet or exceed the Minimum Attractive Rate of Return (MARR), which is the Weighted Average
- 439 Cost of Capital (WACC) plus the Country Risks and any other Risk Adjustments such as location.



Researched and Compiled by the PTMC Team and Dr. Paul D. Giammalvo



440 Figure 9- Portfolios of Projects Rank Ordered by IRR and selected/rejected based on MARR¹⁴

When looking at PROJECT PORTFOLIOS, we must consider the DEGREES OF DEPENDENCE between two or more projects. Especially when looking at PROGRAMS, we often find that projects have dependencies in many instances and must occur in a specific sequence. This information must be communicated clearly to all stakeholders, specifically those in operations, as postponing or canceling a project without knowing how it fits into the overall PROGRAM can lead to considerable delay in time and loss of money, and deferring scheduled maintenance is a perfect example.

448

447

450

449

¹⁴ Adapted from Engineering Economy, 16th Edition, by Sullivan, Wicks and Koelling, Figure 13-4, Opportunity Costs and Risks, page 556.



Researched and Compiled by the PTMC Team and Dr. Paul D. Giammalvo

Strategic Project Portfolio Management					
Degrees of Dependence Between Projects					
IF the results of the FIRST PROJECT would	then the SECOND PROJECT is said to be	Example			
by acceptance of the SECOND PROJECT	the FIRST PROJECT				
be technically possible or would result in benefits only	a prerequisite of	New SCADA System feasible only with the construction of new building to house it.			
have increased benefits	a complement of	Additional hauling trucks more beneficial if a larger capacity loader was purchased			
not be affected	independent of	A new air compressor and a security system for the warehouse			
have decreased benefits	a substitute for	The purchase of an ERP computer system that has a CPM scheduling component built in			
be impossible or would result in no benefits	mutually exclusive with	Brand A CPM scheduling software or Brand B CPM scheduling software			

- 452 FIGURE 10- Degrees of Dependence Between Portfolios of Projects¹⁵
- The numbers are shown below in **RED TYPEFACE (N)**, corresponding to the details shown in **Figure**
- 454 **11.7**.
- 455 **√** (11.7) Asset Delivery Options
- 456 Figure 7 is essential as there is a raging debate between the various "Agilists," the "Waterfall"
- 457 advocates, and those who claim "Hybrid" systems.
- 458 When we step away from looking at a PROJECT centric approach and look at all the options, any
- 459 organization has to "create, acquire, update, expand, repair, maintain and eventually dispose of
- 460 ORGANIZATIONAL ASSETS, the whole debate can be resolved quickly and at least theoretically, to
- 461 everyone's satisfaction as these are not in any way COMPETING delivery systems but are
- 462 complementary and synergistic with the criteria to determine which of the Asset Delivery Systems
- 463 is "best" or "most appropriate" is easily determined by two attributes or parameters. Those are:

¹⁵ Adapted from Engineering Economy, 16th Edition by Sullivan, Wickes & Koelling, Table 13-2, Page 559



Researched and Compiled by the PTMC Team and Dr. Paul D. Giammalvo

- (11.7.7.1) The degree to which the SCOPE or OBJECTIVE of the project is known at the outset of the project, which goes from 100% in operations to about 70-75% in a construction environment using traditional "waterfall" to 0% in an "agile." These percentages may or may not change, so before anyone starts to adopt or adapt this for use in your organization, you must determine what these percentages are. This will become critical when we begin to look at Unit 8, Contract Management, as the "real" or "honest" scope definition determines which contract type is appropriate.
 - √ (11.7.7.2) The key stakeholders' tolerance or expectation of how much change they are
 willing to accept. It runs from zero or close to zero in an operational environment to over
 100% in a purely "agile" environment.
 - √ (11.7.7.3) Operations

471

472

- 475 For OWNER organizations, Operations are their primary, if not the only, reason they are in business.
- 476 Their business model is designed around producing a product or service and selling that product or
- 477 service. Effectively, these organizations convert a physical (tangible) asset into a financial asset in
- 478 an operating environment. In this environment, the scope of work and the objective are
- 479 exceptionally well defined to the point of having a patent on the process or formula and guarding
- 480 that formula as a proprietary secret. In this environment, change, even the slightest change, is not
- 481 acceptable. In the world of IT, this is what is being called DevOps, which is "the combination of
- 482 cultural philosophies, practices, and tools that increases an organization's ability to deliver
- 483 applications and services at high velocity: evolving and improving products at a faster pace than
- 484 organizations using traditional software development and infrastructure management processes."
- 485 https://aws.amazon.com/devops/what-is-devops/ Explained another way, it is "mass production"
- 486 techniques being applied to software development, leading to what is becoming known as a
- 487 "Citizen Developer" or "Citizen Programmer"
- 488 https://www.techopedia.com/definition/30968/citizen-developer where the average person off the
- 489 street with little or no programming skills can take modularized software components (see our Lego
- 490 Block analogy) and using those blocks of programming, create their Apps.
- 491 Other examples include food processing plants, oil, gas, mineral processing plants, clothing and
- 492 other manufacturing facilities, seaports, sewerage treatment, rail and airport infrastructure, and
- 493 other ongoing operations.
- 494 **√** (11.7.7.4) Projectized Operations
- 495 This is probably the most common application of the project management processes and is often
- 496 ignored or misunderstood. In many ways, this is an operating environment EXCEPT that the
- 497 throughput is not constant but driven by a variable demand where each "customer" or "client"
- 498 represents a "project." This includes virtually all "Professional Services" firms- Doctors, Dentists,
- 499 Lawyers, Engineers, Professors, Accountants, Commercial Airline Pilots, Bus Drivers, and Truckers,

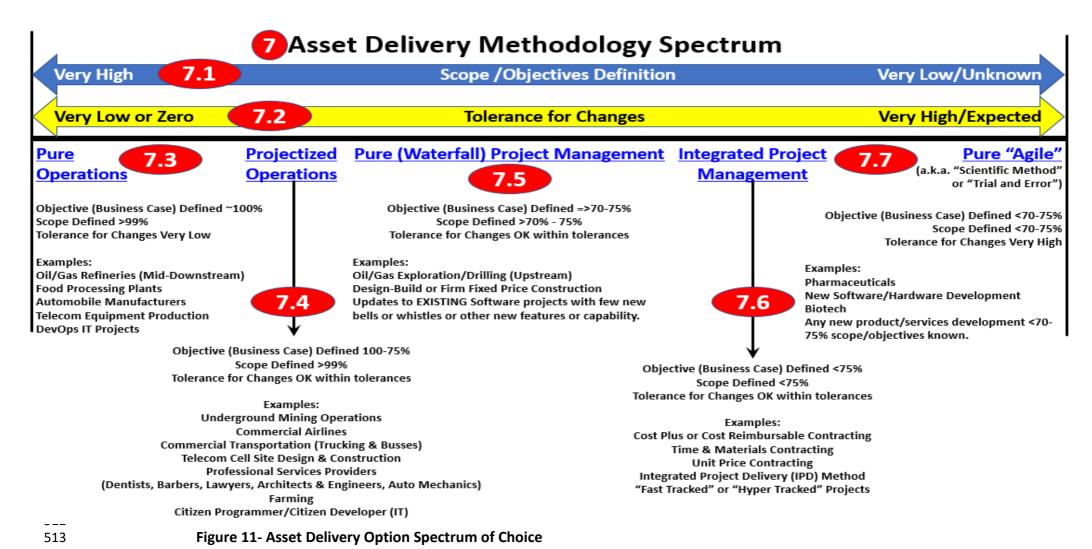


Researched and Compiled by the PTMC Team and Dr. Paul D. Giammalvo

- 500 as well as all the trades, Carpenters, Plumbers, Electricians, and Masons and taken to an extreme,
- 501 even Barbers, Hairdressers, and auto mechanics.
- 502 In this environment, the scope of services is usually quite well defined (i.e., Divorce Lawyer, Real
- 503 Estate Lawyer), and the "projects" (each client who walks through the door) are, in fact, PROFIT
- 504 centers. This category of individual has built their business model around the processes required to
- 505 "initiate, plan, execute, control and close" projects as they are defined by each profession and trade
- 506 and from which they hope that the costs of providing those services are less than the fair market
- 507 value of the services they are providing.
- 508 The exciting aspects of this classification of "project managers" are how projects are "initiated,
- 509 planned, executed, controlled and closed" and are embedded into the process for them to learn
- 510 their profession or trade. In many cases, this category of "project managers" are licensed, and the
- 511 licensing process includes their technical skills and their project management skills.



Researched and Compiled by the PTMC Team and Dr. Paul D. Giammalvo





23 of 66

Researched and Compiled by the PTMC Team and Dr. Paul D. Giammalvo

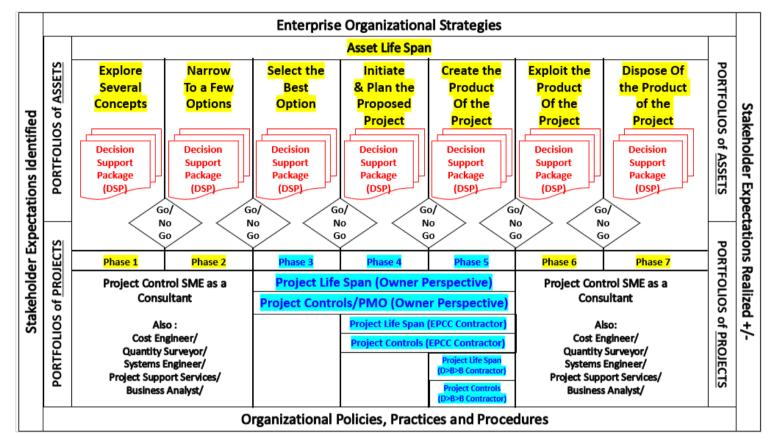
Profession	Integrated Asset, Portfolio, Program and Project Management Examples					
or Trade	Single Project	Program (See GAPPS Definition)	Portfolio	Primary Asset Class(es)		
Accountant	Each years tax returns or audited financial statements for a single client	Multiple years tax returns or audited financial statements for the same single client	The full suite of professional services offered by the Accountant. (i.e. Tax Filings, Audits, Financial Planning, Succession Planning)	Knowledge- (Metacognitive, Procedural, Conceptual, Factual) Physical (Office and Equipment) Intangible (Reputation)		
Architect/ Engineer	Each unique design produced for a single client	More than one project for the same client	The combined work effort showing all the projects done regardless of client	Knowledge- (Metacognitive, Procedural, Conceptual, Factual) Physical (Office and Equipment) Intangible (Reputation)		
Commercial Airline Pilot/Bus/ Truck Driver	Each flight or trip between City A and City B or stops on a delivery route	All the flights, stops, or deliveries made in a single day, week or month	All of the aircraft types or classes of vehicles the Pilot in Command or Driver is licensed to operate	Knowledge- (Metacognitive, Procedural, Conceptual, Factual) Physical (Aircraft/Vehicles and support facilities) Information (Safety Record)		
Lawyer	Each unique case tried for a single client	More than one case tried for the same client	The full suite of professional services offered by the Lawyer. (i.e. Family Law, Tax Law, Criminal Law, Construction Law)	Knowledge- (Metacognitive, Procedural, Conceptual, Factual) Physical (Office and Equipment) Intangible (Reputation)		
Electrician/ Plumber/ Carpenter	Each contract or work order performed for a single unique client.	More than one contract or work order for the same client	The full suite of professional services offered by the Electrician. (i.e. Residential, Commercial, Industrial, Oil, Gas & Mining)	Knowledge- Metacognitive, Procedural, Conceptual, Factual Physical (Tools and Equipment) Intangible (Reputation)		

- 514 Figure 12– Examples of Projects, Programs, Portfolios, and Assets for Selected
- 515 Trades/Professions.
- 516 **√** (11.7.7.5) "Waterfall" or "Traditional" Project Management
- 517 This is the classic approach that has evolved over hundreds if not thousands of years where an
- 518 OWNER organization wants to "create, acquire, update, expand, maintain, repair and eventually
- 519 dispose of ORGANIZATIONAL ASSETS and either using their EXISTING ASSETS/RESOURCES
- 520 "initiate, plan, execute, control and close a PROJECT, the purpose of which is to leverage their
- 521 existing ASSETS to create MORE or BETTER assets. IF the Owner does not have enough of their
- 522 ASSETS/RESOURCES, they can OUTSOURCE some or all of the project to those who provide those
- 523 PROFESSIONAL SERVICES on a "for-profit" basis. (See 8.4) For OWNERS, projects are almost
- 524 always either COST or INVESTMENT centers. In owner organizations, rarely, if ever, do they make
- 525 money from the project itself. Owners make money, reduce costs, or otherwise realize BENEFITS
- 526 not from what has become known as the "Waterfall Method," which was initially documented
- 527 and published by Esso or Diamond Shamrock Oil during the mid-1950s, is an INTEGRATED Asset,
- 528 Portfolio, Program (Operations), and Project Management Methodology. Clearly, this is not
- 529 based on the PROJECT life span but the ASSET life span, doing the project by exploiting whatever



Researched and Compiled by the PTMC Team and Dr. Paul D. Giammalyo

530 ASSET the project was undertaken to "create, acquire, update, expand, maintain, repair and 531 eventually dispose of."



532 Figure 13- Waterfall Model of the Integrated Asset, Portfolio, Program, and Project **Management Methodology**

- 534 As we can see from Figure 13, there is no project (highlighted in blue) until Phase 3 of the Asset
- 535 Life Span (shown in yellow highlight), and assuming the project is approved and funded, the
- 536 project is completed at the end of Phase 5 when the ASSET that the project was undertaken to
- 537 "create, acquire, expand, update, maintain or repair" is turned over to the Asset or Operations
- 538 Managers, put in service and used to (hopefully) generate the "benefits" for which the "asset" or
- 539 "product" the project was undertaken to "create, acquire, update, expand, upgrade, repair,
- 540 maintain and eventually dispose of."
- 541 From the CONTRACTOR's perspective, if the project is being delivered using the IPD approach,
- 542 he/she would be involved in all three Phases. If the project was contracted using Design-Build
- 543 (DB) or Engineer-Procure-Construct (EPC), the CONTRACTOR would participate in only two
- 544 phases. If the project were contracted using "Firm Fixed Price" or Unit Price type contracts, then



Researched and Compiled by the PTMC Team and Dr. Paul D. Giammalvo

- 545 the CONTRACTOR would be engaged during Phase 5 or the project's Execution Phase. To give
- 546 more perspective, assuming a typical physical asset has a useful life span of, say, 30 years and
- 547 the phases 3, 4, and 5 only take on average 3-4 years, how realistic is it to expect the projects,
- 548 people, to be able to make STRATEGIC decisions about the Asset itself?
- 549 **√** (11.7.7.6) "Integrated Project Delivery" (IPD) Method
- 550 This is a "trial and error" or "agile" method developed during the early 2000s by Architects and
- 551 some Engineers to help their clients who did not know precisely what they needed and wanted
- 552 AND were tolerant of or even expecting change to occur. This concept was evolving at the same
- 553 time our IT colleagues were re-discovering the same trial and error or "Scientific Method" and
- 554 named it "agile" or "Agile."
- 555 For more on this, refer to the American Institute of Architects' "Integrated Project Delivery" (IPD)
- 556 approach.
- 557 For more on IPD, see the Unit on Contracts as well.

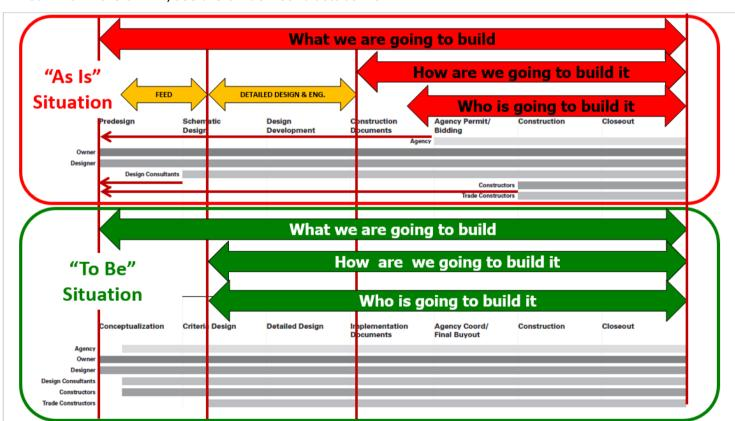


Figure 14 - AIA Integrated Project Delivery (IPD) Concept Map

559 For more on IPD, see the Unit on Contracts as well.



Researched and Compiled by the PTMC Team and Dr. Paul D. Giammalvo

560 **√** (11.7.7.7) "Agile," "Trial and Error," or "Scientific Method."

561 The Agile Manifesto notwithstanding,

562 what the world of IT is calling "agile"

563 or "Agile" is nothing more than the

564 same "trial and error" method used by

565 our Neanderthal ancestors 300.000

566 years ago to tame fire and the same

567 process used 6000 years ago to invent

568 the wheel, and the same method given

569 the name of the "Scientific Method"

570 around the 11th Century (Ibn al

571 Haytham) and which for the past 1000

572 or so years, has brought us hundreds

573 of thousands of new products and

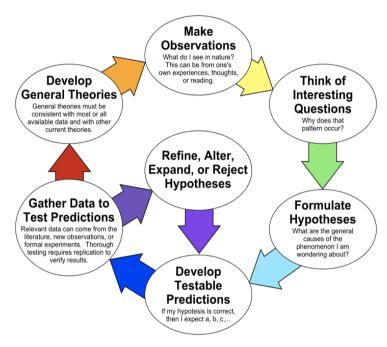
574 services, including the telephone

575 (Bell), the lightbulb (Edison) and

576 penicillin (Fleming). Until or unless

577 people understand the FULL history,

Figure 15- Scientific Method Illustrated¹⁶



578 they cannot understand, much less be able to appreciate the irony, sarcasm, satire, farce, or

579 paradox that the more recent history has become. Think about the absurdity of it all. How can a

580 PROCESS so simple and basic that our Neanderthal ancestors were able to figure it out on their

581 own have evolved into the never-ending debate on the topic of agile vs. waterfall vs. hybrid?

582 Coming back to the PRINCIPLES underlying Integrated Asset, Portfolio, Program, and Project

583 Management, we must include the following GOVERNING PRINCIPLES:

✓ Empirical Observation

585 The scientific method is empirical. It relies on direct observation of the world and disdains

586 hypotheses that contradict observable facts. This contrasts with methods that rely on pure

587 reason (including those proposed by Plato) and procedures that depend on emotional or other

588 subjective factors.

584

589

✓ Replicable Experiments

¹⁶ University of Texas (N.D.) "The Scientific Method as an Ongoing Process" https://utexaslearn.instructure.com/courses/2010099/pages/elaborate-scientific-hypothesis-and-theories



Researched and Compiled by the PTMC Team and Dr. Paul D. Giammalvo

- 590 Scientific experiments are replicable. That is, if another person duplicates the investigation, he or
- 591 she will get the same results. Scientists are supposed to publish enough of their method so that
- 592 another person with appropriate training could replicate the results. This contrasts with methods
- 593 that rely on unique experiences to a particular individual or a small group of individuals.

✓ Provisional Results

594

598

602

- 595 The results of the scientific method are provisional; they are (or ought to be) open to question
- 596 and debate. If new data contradict a theory, that theory must be modified. For example, the
- 597 phlogiston theory of fire and combustion was rejected when the evidence against it appeared.

✓ Objective Approach

- 599 The scientific method is objective. It relies on facts and the world as it is rather than on beliefs,
- 600 wishes, or desires. Scientists attempt (with varying degrees of success) to remove their biases
- 601 when making observations.

✓ Systematic Observation

- 603 Strictly speaking, the scientific method is systematic; it relies on carefully planned studies rather
- 604 than on random or haphazard observation. Nevertheless, science can begin from some random
- 605 observation. Isaac Asimov said that the most exciting phrase to hear in science is not "Eureka!"
- 606 but "That's funny." After the scientist notices something funny, he or she proceeds to investigate
- 607 it systematically.
- 608 Given that "agile" is nothing more than a more formalized version of the same "trial and error"
- 609 method used by our Neanderthal ancestors to tame fire, mapping "agile" to the Asset Life Span
- 610 does not require much more than applied "common sense." All we are doing is taking the
- 611 iterative processes associated with the "scientific method" and REPLACING the traditional
- 612 "linear" approach used in the waterfall to each of the phase gates. The model still works just as
- 613 well.
- 614 In this approach, the Asset Life Span does not change. The only differences are that each phase
- 615 gate requires more experimentation and iterations than is typically found in the pure waterfall
- 616 approach. That once the product of the project (always an asset) has been created and is turned
- 617 over to operations or the asset manager, that the final two phases play out regardless of which
- 618 method was used to create or develop the Asset
- 619 It is essential to recognize that this is NOT a project management methodology as is often
- 620 portrayed but an ASSET development methodology that is relatively LINEAR as we move through
- 621 each phase gate.



Researched and Compiled by the PTMC Team and Dr. Paul D. Giammalyo

- 622 Because this method is so standard in so many projects and because so many people so poorly
- 623 understand it, we will walk you through the element component by component. Note the
- 624 numbers shown correspond to those shown in Figure 16.

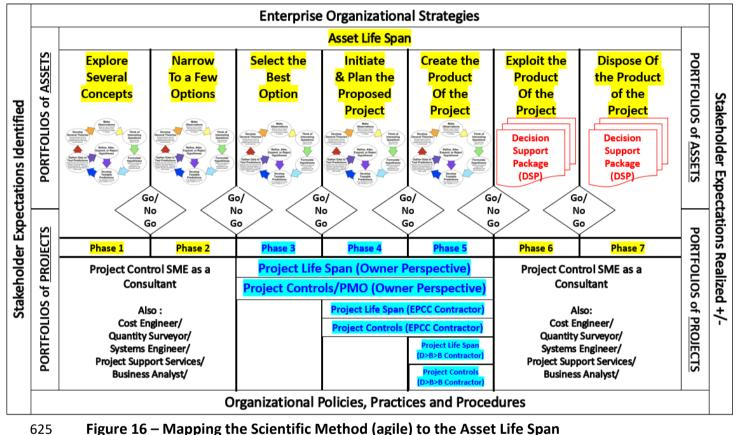


Figure 16 - Mapping the Scientific Method (agile) to the Asset Life Span

- 626 The numbers are shown below in **RED TYPEFACE (N)**, corresponding to the graphic shown in
- 627 Figure 17.0
- √ (17.1) Stakeholder Expectations-628
- 629 This is a stakeholder-driven model where the stakeholders' needs, wants, and expectations are
- 630 supposed to be identified in the first phase and then UPDATED as we move through each of the
- 631 remaining Phase Gates. Implicit in this process is that as we proceed through each phase gate,
- 632 stakeholder expectations may have to be modified to be more realistic (For more on
- 633 Stakeholders, reference Unit 2- Managing People
- 634 √ (17.2) Stakeholder Expectations Realized



Researched and Compiled by the PTMC Team and Dr. Paul D. Giammalvo

- 635 Suppose we follow this process the way it was designed, with new stakeholders being added
- 636 each time we pass through the next phase gate and communications with previously identified
- 637 stakeholders to make them aware of changes being made and negotiations in the event of
- 638 conflicts between different stakeholders when completed. In that case, the project should
- 639 substantially satisfy all stakeholder's needs, wants, and expectations. For more information on
- 640 stakeholders, refer to **Unit 2- Managing People**.

641 **√** (17.3) Strategic Objectives

- 642 When negotiating with stakeholders, the organization's strategic objectives should always be the
- 643 starting point. The objective is to progressively elaborate the Asset's design to maximize the
- 644 strategic benefits to the organization. For more on Strategic Objectives, reference Unit 1, Figure
- 645 5, and explanations

646 **√** (17.4) Organizational Policies, Procedures, and Practices

- 647 Being bound by identifying and satisfying the stakeholders' needs, wants, and expectations to
- 648 maximize organizational strategic objectives govern, determine, or shape policies, procedures,
- 649 and practices. For more on Policies and Procedures, reference "Model Standard Operating
- 650 Procedures (SOP)."

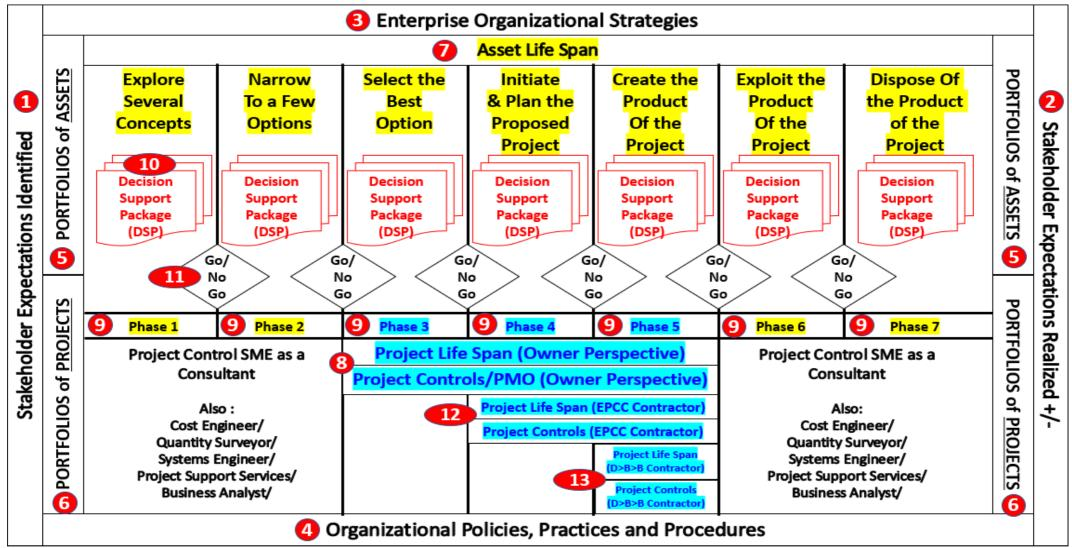
651 **√** (17.5) Portfolios of ASSETS

- 652 Not only is this model driven by the ASSET life span, not the project life span, but this model is
- 653 unique in so far as it recognizes that it "takes assets to make assets," that is, keeping in mind that
- 654 the terms "assets" and "resources" are used synonymously, that unless we have sufficient assets
- 655 or resources available to support the number of projects, one of the most significant risks is to
- 656 have too many projects and too few resources to staff or support those projects. As a "reality
- 657 check," ask yourself if the projects you are working on are understaffed or missing any five asset
- 658 classes (Money, People, Knowledge or Information, Tools or Equipment, or Support). If the
- 659 answer is YES, this stands as "prima facie" evidence that the processes matching the portfolio of
- 660 organizational assets or resources to the projects' portfolios are not being done effectively. For a
- 661 more significant explanation or review of what constitutes an Organizational Asset, see Unit 1,
- 662 Figures 7, 8, and 9.





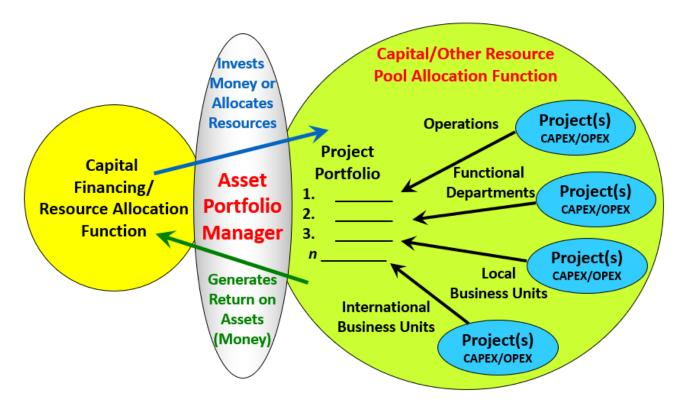
Researched and Compiled by the PTMC Team and Dr. Paul D. Giammalvo



664 Figure 17 - "Waterfall" Model Showing Detailed Elements and Component



Researched and Compiled by PTMC and Dr. Paul D. Giammalvo



666 Figure 18- Asset Portfolio Manager's Role in Allocating Scarce/Limited Resources¹⁷

- ✓ The roles and responsibilities of the Asset Manager are clear and well established. He/she is responsible for allocating scarce or limited resources (assets- people, machines, money, Knowledge or information, and support services) to the portfolio of PROJECTS. In return, he/she is expected to generate a favorable RETURN ON ASSETS or ROA, which is what the SHAREHOLDERS or other critical organizational stakeholders expect. While rarely is there an actual job title of "Asset Manager," most functional or line managers are, in effect, asset managers:
 - Money is managed and controlled by Finance or Accounting Managers
 - o People are managed and controlled by HR Managers
 - o Knowledge is managed and controlled by Engineering or IT
 - o Equipment and Facilities are managed and controlled by Equipment Shops or Facilities
 - Sales, Marketing or IT maintain intangibles. (Software is classified as an intangible asset)
 - Information is collected and supported by any/all of them

This is almost guaranteed to generate tension between project managers and functional managers in their roles as Asset Managers. There are often too many projects and insufficient assets or resources to meet the projects' demands.

¹⁷ Adapted from Engineering Economy, 16th Edition by Sullivan, Wicks and Koelling, Figure 13-1, page 547



_

667

668 669

670

671

672

673

674

675

676 677

678

Researched and Compiled by PTMC and Dr. Paul D. Giammalvo

683 ✓ (17.6) Portfolios of PROJECTS (See Figure 5 and Figure 6 for more on this)

684 Whether an OWNER organization or a CONTRACTOR organization fails to balance or match the ASSETS or

685 RESOURCES we have available to the number of projects in our portfolio, we are setting the projects up for

686 failure. This is one of the "root causes" that we believe PMI's PMBOK Guide and PRINCE2 never worked as

687 they both ignore the asset (as a resource) managers' role. The "test" for this is straightforward: measuring

688 or assessing whether your projects do not have enough people, equipment, money, knowledge, or

689 information. If the answer is YES, then this indicates a failure to match portfolios of Assets to the portfolios

690 of Projects.

691

√ (17.7) Asset Life Span

692 While most dictionaries treat these

693 synonymously, using the term life

694 SPAN is technically more correct

695 than life CYCLE. In this model,

696 there is no "cycling," and the Asset

697 is created using the project

698 management processes shown in

699 this book. Still, it is sold,

700 decommissioned, or otherwise

701 disposed of at the end of the

Figure 19- ASSET Life SPAN Concept Illustrated terms



702 Asset's USEFUL LIFE. For OWNER organizations they do not realize any benefits DIRECTLY from the project.

703 For OWNER organizations, their "benefits" are derived not from the PROJECT but from the PRODUCT (the

704 Asset) that the project was undertaken to create. (For more on this, see Unit 3- Managing Business Case)

705 **√** (17.8) Project Life Span (Owners Perspective)

706 In this model, the project from the OWNER'S perspective is nothing more than an "Asset Delivery System"-

707 a series of PROCESSES designed to "acquire, create, expand, upgrade, repair, maintain and eventually

708 dispose of ORGANIZATIONAL ASSETS. For OWNER organizations, a project is always a COST or INVESTMENT

709 center, while for a CONTRACTOR, a project is a PROFIT center.

710 **√** (17.9) Phases of the Asset Life Span

- 711 Because this is an ASSET-centric model, not a PROJECT management model, we have chosen to show how
- 712 the PROJECT life span is a SUBSET of the ASSET life span. Before Phase 3, there is no project. Only
- 713 POTENTIAL projects, and at the end of Phase 5, the ASSET is turned over to the Asset or Operations
- 714 Manager and put into service. (See Figure 1 for a simple illustration)
- 715 Because of a problem with people confusing the PHASES of the Asset Life Span with the PROCESS
- 716 GROUPINGS (Compare Figures 3 and 19), we have named these Phases "Phase 1-7", understanding that
- 717 some organizations have eight or even 9 Phase Asset Life Spans. The key is not the phase NAME but the
- 718 FUNCTION each phase serves:



Researched and Compiled by PTMC and Dr. Paul D. Giammalvo

- √ (17.9.1) Phase 1 is designed to explore the options available to solve a problem or exploit a
 business opportunity. There is no PROJECT at this point, and may never be one. At the end of Phase
 1, we should have produced at MINIMUM a Level 1 Business Case, a Level 1 WBS, a Level 1 Cost and
 Resource Budget, Level 1 Risk/Opportunity Analysis and include this in the Level 1 Decision Support
 Package. (DSP)
 - ✓ (17.9.2) In Phase 2, we start preliminary designs or options to solve the problem or exploit a business opportunity. Again, at this point, there is no "project," and there may never be one. During Phase 2, we start to refine the business case to see if investing money and time on any specific "solution" is or is not worth doing. At the end of Phase 2, we should have produced at MINIMUM a Level 2 Business Case, a Level 2 WBS, a Level 2 Cost and Resource Budget, Level 2 Risk/Opportunity Analysis and include this in the Level 2 Decision Support Package. (DSP)
 - ✓ (17.9.3) Phase 3 is where we narrow down the potential "solutions" to a single choice. This is where a project is "born" or "created" from an OWNER'S perspective. This is where an owner would issue a PROJECT CHARTER, appoint a project manager, providing funding for the next phase along with the authority necessary to acquire resources either internally or externally to prepare a DECISION SUPPORT PACKAGE (DSP) to present to the appropriate levels of management to obtain authorization (including funding and delegation of authority) to move on to Phase 4. One of the biggest and most important decisions the OWNER's project manager needs to make is if they want to OUTSOURCE some or all of the work and, if so, what type of CONTRACT he/she is planning on using. At the end of Phase 3, we should have produced at MINIMUM a Level 3 Business Case, a Level 3 WBS, a Level 3 Cost and Resource Budget, Level 3 Risk/Opportunity Analysis and include this in the Level 3 Decision Support Package. (DSP)
 - ✓ (17.9.4) Phase 4 is where the OWNER will start to involve CONTRACTORS. IF the project is to be bid under a "Design-Build" (DB) or "Engineer, Procure, Construct" (EPC), then the Owner will bid or negotiate with a contractor to provide these professional services. Suppose the OWNER's PM and other key stakeholders decide to do their engineering and procurement of long-lead items. In that case, the Owner will be responsible for those professional services and will need to prepare the bidding documents for just the EXECUTION phase of the Asset Life Span.
 - ✓ (17.9.5) Phase 5- Regardless of which contacting method the Owner has chosen, this phase is where the work is done, whether by the Owner's workforce, a DB or EPC contractor, or a Firm Fixed or Unit Price Contractor.
 - ✓ (17.9.6) Phase 6- When the project is COMPLETED, it has produced an ASSET. Once tested and commissioned, this ASSET is accepted by the Asset Manager and turned over to OPERATIONS, where the newly acquired Asset is put in service and starts to generate revenues, save money, or otherwise begin to yield the benefits it was undertaken to produce. It is important to note that until the net benefits have paid back the project's COST, there can be no "benefits realization" to the organization. In other words, there can be no positive benefits until AFTER the payback period has been achieved. Very few people today seem to realize this, particularly many in the Agile community of practice who seem to believe "benefits realization" begins when the project is completed and the Asset is put into service.
 - ✓ (17.9.7) Phase 7 is when the ASSET has reached its USEFUL LIFE (as opposed to Economic,



Researched and Compiled by PTMC and Dr. Paul D. Giammalvo

✓ Ownership or Physical life), it is decommissioned, sold, abandoned, or scrapped. Because this calculation is based on USEFUL life, there is no "cycle" involved. When the ASSET is no longer useful, it is no longer carried on the books even though it may have SCRAP value.

	Deliverables from Each Phase (Decision Support Package- DSP)					
Guild of Project Controls Combined Asset and Project Phase Gate Names:	WBS	Risk/ Opportunity Analysis	Schedule Level Accuracy Range from P50	Cost Estimate Level Accuracy Range from P50	Primary Purpose of each Phase	Other Commonly Used Phase Gate Names
Phase 1	Level 1	Business Risk/ Opportunity	Level 1 +100% to -20%	Level 1 +100% to -20%	To explore several concepts, ideas, options or alternatives	Concept, Prefeasibility, Appraise, Assess, Identify, Rough Order of Magnitude; FEL 1, FED 1
Phase 2	Level 2	Technical Risk/ Opportunity	Level 2 +60% to -15%	Level 2 +60% to -15%	To narrow down the alternatives to the top 2-3 "better" options	Feasibility, Conceptual Design, Pre-Feed, Select, FEL 2, FED 2
Phase 3	Level 3	Procurement Risk/ Opportunity	Level 3 +30% to -10%	Level 3 +30% to -10%	To select the "best" single option and "Initiate" the project	Design, Feed, Define, Develop, FEL 3, FED 3
Phase 4	Level 4	Constructability Risk/ Opportunity	Level 4 +15% to -5%	Level 4 +15% to -5%	To refine and plan the project scope, cost, time and risks, and validate assumptions	Define, FEL 4
Phase 5	Level 5	SH&E Risks Cost & Schedule, Resource and Quality Risks/ Opportunity	Level 5 +5% to -5%	Level 5 +5% to -5%	To execute the project plan to create whatever benefit or business objectives (the "product" of the project) the project was undertaken to achieve	Execute
Phase 6	N/A	Business Risk/ Opportunity	N/A	N/A	To exploit the PRODUCT of the PROJECT (the new Asset)	Operate
Phase 7	N/A	Business Risk/ Opportunity	N/A	N/A	To decommision, dismantle or otherwise DISPOSE of the ASSET	Dismantle, decommision, recycle, sell

763 Figure 20 – Phase Gate Summary of Names, Deliverables, Purpose, and Alternate Names

764 **√** (17.10) Decision Support Packages (DSP)

The Decision Support Packages are the information the key decision-makers need to decide to PROCEED with creating the ASSET, MODIFY the Asset, or KILL the project. Typically, a DSP contains, at MINIMUM, the following information appropriate to the phase. Within these generally accepted ranges of accuracy baselined against a P50 cost and duration for comparable projects of the same type, size, and complexity in the same region or locality. (See Unit 5- Managing QA-QC for more on making these adjustments)

770 o Business Case

WBS

o Risk/Opportunity Assessment

o Schedule

Cost/Resource Budget

775 776

771

772

773774

760

761

762

777

778779



Researched and Compiled by PTMC and Dr. Paul D. Giammalvo

Figure 21 (17.11) - Go/No Go Decision Illustrated

KILL Project

MODIFY Project

PROCEED "As Planned"

781 **√** (17.11) Go/No Go Decision

782 Based on the key stakeholder's

783 assessment of the information contained

784 in the DSP combined with an evaluation of

785 the current and anticipated business

786 environment, a decision is made to

787 PROCEED with the creation of the ASSET,

788 to MODIFY the Asset or to KILL the project.

789 While this can happen in any phase, if it

790 happens in Phases 1 or 2, there is never

791 even a "project" yet. If the decision is

795

803

792 made at the end of Phase 2 on a single solution, only then will a "project charter" be issued and funding

793 provided for Phase 3. If the project is still viable at the end of Phase 3, then approval is made to proceed to

794 Phase 4, along with appropriate funding and a formal delegation of authority.

√ (17.12) Phases 4-5 Execution Phase using EPC or Design>Build Methods

796 Suppose the OWNER'S key stakeholders have decided to OUTSOURCE using a Design-Build (DB) or

797 "Engineer, Procure, Construct" (EPC) contracting arrangement. In that case, this is where the DB or EPC

798 contractor would take over. It is imperative to keep in mind that a project is always a PROFIT center for a

799 CONTRACTOR, while for an OWNER, the project is always a COST or INVESTMENT center. That the Owner

800 does NOT realize any benefits until the ASSET that the project created has been accepted, put into service,

801 and achieved PAYBACK. It is only AFTER the project has paid back the investment made can the

802 organization claim any Economic Value Added (EVA)

√ (17.13) Phase 5 Execution Phase using Lump Sum, Firm Fixed Price Contracting Methods

804 If the OWNER has chosen only to outsource the EXECUTION phase, usually done using a Firm Fixed Price or

805 Unit Price Contract, the CONTRACTOR is involved. As noted above, it is essential to realize that projects are

806 PROFIT centers for CONTRACTORS and COST or INVESTMENT centers for OWNERS. Because of two

807 different and, in some cases, mutually exclusive perspectives, it impacts the focus and decisions made by

808 the Owner and Contractors project managers and project control/PMO managers and team members.

809 Another graphic is commonly seen to illustrate this integrated Asset, Portfolio, Program, and Project

810 Management Life Spans known as the MacCleamy or Paulson Curve or, for our IT colleagues, the Boehm

811 Curve. For more on this, see the research by Daniel Davis-

812 The graphic shown in Figure 22 dates to the early to mid-1970s and illustrates what is known in "Big Oil" as

813 "Front End Loading" or "FEL." The concept, which originated around the same time in both construction

814 (Paulson and MacLeamy) and IT (Boehm), tells us ("applied common sense"?) that the better job of

815 defining what we need or want as early as possible in the asset life span, the less expensive it is to make

816 changes early on-that the later in the project you discover you missed something or did something wrong,

817 the more expensive it is to correct or remedy it.



Researched and Compiled by PTMC and Dr. Paul D. Giammalvo

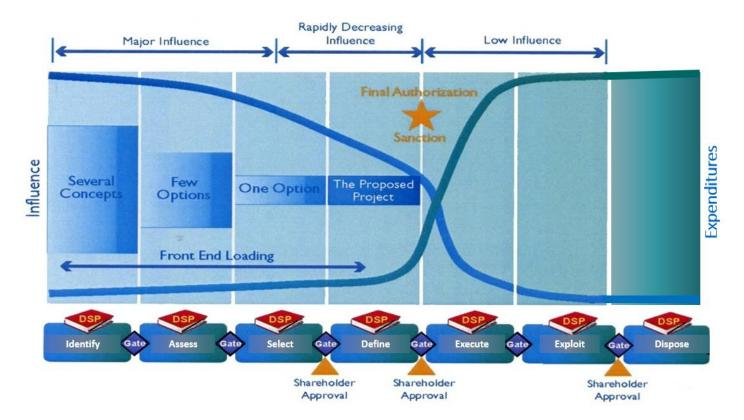


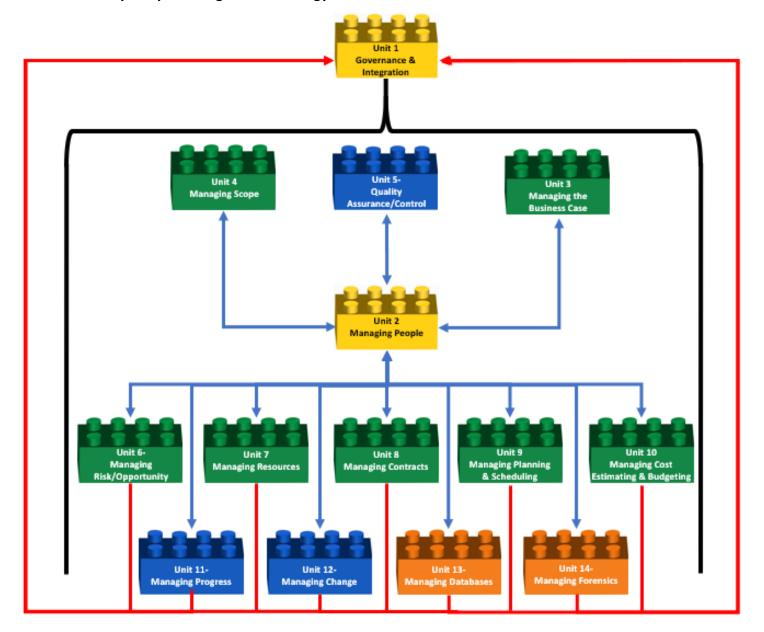
Figure 22 – Asset Life Span Showing the "MacCleamy" or "Paulson Curve" or, for our IT Colleagues, the "Boehm Curve" 18

¹⁸ Paulson, Boyd C. 1976. "Designing to Reduce Construction Costs." Journal of the Construction Division 102 (4): 587-592. The actual graphic was taken from the Zadco Oil website about 10 years ago and is no longer accessible.



Researched and Compiled by PTMC and Dr. Paul D. Giammalvo

837 ✓ Why Adopt the Lego Block Analogy?



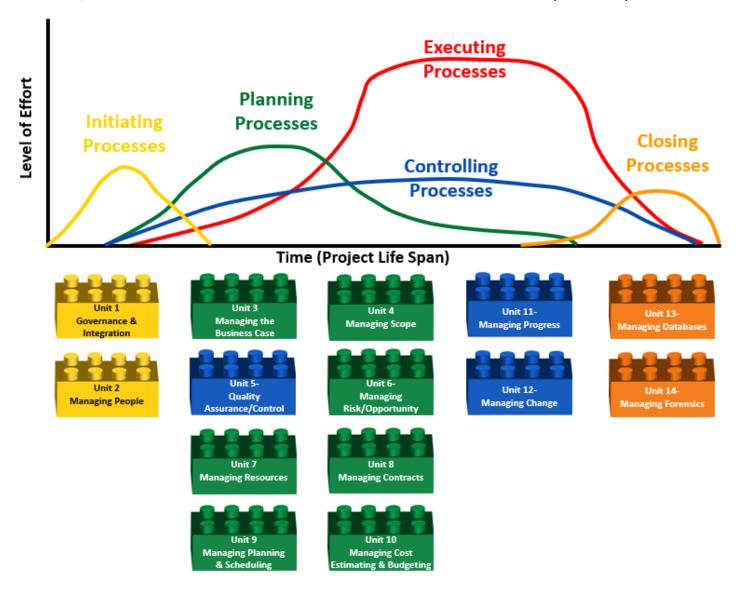
All Feedback Using Double Loop Learning (Argyris & Schon)

- 838 Figure 23- Single Project Structure from the 1,000 Meter View (6.8) and (6.9)
- 839 In Figure 23, we can see how Unit 1- Managing Governance and Integration provides us with a guide
- 840 showing us how the Lego Blocks can all fit together, giving us the flexibility, adaptability, and scalability in
- 841 creating the process that works for our specific project, that while PEOPLE are at the center of everything,
- 842 they are constrained or limited by the Business Case (Unit 3), Unit 4, Quality Assurance and Quality



Researched and Compiled by PTMC and Dr. Paul D. Giammalvo

843 Control, not of the PRODUCT OF THE PROJECT but the PRODUCTS and SERVICES provided by the



844 PMO/Project Controls Team to their customers and stakeholders

845 Figure 24- Project Units Compared to the Process Groupings- 1,000 Meter View¹⁹

- 646 Given that at the highest level of granularity, all projects are "initiated, planned, executed, controlled and closed" (See Figure 6) and given that most if not all the tools and techniques used for Integrated Asset,
- 848 Portfolio, Program, and Project Management originated with general management and have been
- 849 customized or adapted for use in Asset, portfolio, programs, and projects, the real problem becomes how
- 850 to enable the FLEXIBILITY to adjust these tools & techniques to different sectors while providing the

¹⁹ Author's Note- Do NOT confuse or conflate the PROCESS GROUPINGS shown in Figure 20 with the Asset Life Span PHASE GATES shown in Figure 17- (17.1) to (17.7)



Researched and Compiled by PTMC and Dr. Paul D. Giammalvo

- SCALABILITY to apply them at different levels and ADAPTABILITY given that not all tools and techniques are used on all projects.
- 853 For example, flying a plane from City A to City B is a project that involves removing an inflamed appendix
- 854 and designing and constructing a new bridge. And while all three of these projects use many, if not all, the
- 855 same tools & techniques, when and how they are used and exactly what they look like are often not the
- 856 same. For anyone doubting this, compare the process to INITIATE a flight from City A to City B to the
- 857 methodologies used in most hospitals to INITIATE removing an inflamed appendix to the methods to
- 858 INITIATE the design and construction of a bridge. You can appreciate how we need to design a system that
- 859 provides all the appropriate tools & techniques that anyone can use regardless of the project's type or size
- 860 while providing customization. For this reason, we have adopted the "Lego Block" analogy, understanding
- 861 that the different sizes and shapes of the Lego Blocks (tools & techniques) having been designed so they
- 862 can fit together provide the FLEXIBILITY and SCALEABILITY to apply them to any sector, context, size or
- 863 complexity of the project.

871

872

873

- 864 This is also a perfect opportunity to explain while there is no strict linear relationship between any of these
- 865 "Lego Blocks" of "Tools & Techniques," at this level of granularity, there is an implicit sequence based on
- 866 "common sense" understanding of the process.
- 867 Notice there are no "EXECUTING" Units in this "Project Controls/PMO Handbook"? To explain why NOT,
- 868 the fundamental PRINCIPLE being followed has been the mantra used by Bechtel for many years now, and
- 869 that is "Plan your Work, then Work Your Plan." Explained in more detail, IF:
- 870 O We develop a REALISTIC and ACHIEVABLE plan, AND IF
 - We have reasonable control over the RESOURCES (Assets) that we need when we need them AND IF
 - We have a little bit of "luck" and don't face any "Black Swan" events, THEN
- Our projects should finish on time, within budget, and meet the project manager/project team's control objectives.
- 876 We must also understand the two fundamental tenets of ACCOUNTABILITY:
- 877 To be held ACCOUNTABLE, the individual needs to have "REASONABLE" control over the events or the
- 878 impacts (+/-) of those events PLUS, to be held ACCOUNTABLE, he/she needs to have the formal AUTHORITY
- 879 to act, either to exploit opportunities or to avoid, mitigate or otherwise prepare for any adverse events.
- 880 Here are the five attributes required to be able to hold project SPONSORS, project MANAGERS, and project
- 881 CONTROLS practitioners ACCOUNTABLE²⁰:
- 882 O Clear expectations. (See Units 1, 2, 3, 7 and 8)
- 883 O Clear capability. (See Units 1 and 2)
- 884 o Clear measurement. (See Unit 11)

20 Bregnan, Peter (2018) The Right Way to Hold People Accountable <u>Peter Bregman</u> (2016) "The Right Way to Hold People Accountable" HBR https://hbr.org/2016/01/the-right-way-to-hold-people-accountable



Researched and Compiled by PTMC and Dr. Paul D. Giammalvo

885 O Clear feedback. (See Unit 11)

886 Clear consequences. (See <u>Unit 14- Managing Forensics</u>)

887

888 889

895

896

897

✓ Logical Relationships/Sequencing Between the 14 Units

O Unit 1- Governance and Integration:



We always start with Unit 1. Why? This establishes the PROCESSES we need to be following, recognizing that those processes change depending on the context and application the project is being used for. IF we pick the wrong or inappropriate process map for our project, what are the chances it will succeed? Also, be sure to appreciate that as project management is a complex,

dynamic, adaptive system, the relationships shown here are ILLUSTRATIVE only. The real or true relationships can only be created using Systems Dynamics Software. MSP, P6, et al. are not capable of modeling complex relationships.

898 O Unit 2- Managing People:



Regardless of how much automation we implement, project management, at least for the foreseeable future, is going to require people. Even heavily robotized industries like auto manufacturing still need a lot of humans. To see where project management will be in 10-20 years, look at the evolution of robots in automobiles and invest 5 minutes of your time watching the 57-story tall

904 <u>Changsha Apartment Building in Hunan Province, China</u>, built in 19 days. This is the future, and it is going to happen quickly. Think about the roles people play in the Chinese Case Study.

906 O Unit 3- Managing Business Case.



Once we have the six categories of stakeholders identified and completed a needs assessment, only then can we start developing an "accurate, precise, and reliable" business case. Failing to have a business case makes it almost impossible to evaluate changes to the project, and based on what is known as "Front End Loading" (FEL) (see figure 18), the later in the project to make

912 decisions, the more costly and risky it becomes.

913 O Unit 4- Managing Scope:



As we cannot begin to define scope until we know what the business case is, until/unless we have a pretty good idea of the business case, our scope also remains incomplete, which brings up the next Unit, Managing Quality, Unit 5.



Researched and Compiled by PTMC and Dr. Paul D. Giammalvo

919 O Unit 5- Managing QA-QC:



As the tools & techniques we use for Quality Assurance and Quality Control are very much like those used in Risk Management, from the standpoint of learning, we need to familiarize ourselves with the QA/QC tools and then apply them to the Business Case and Scope outputs as those become the INPUTS into Unit 6-

924 Managing Risk & Opportunity.

Unit 6- Managing Risk & Opportunity:



925

931

937

944

950

951

952

953

Logically, this is the next step in the process. Why? Doesn't it make sense that until we know the risks, it becomes almost impossible to do any planning/scheduling (Unit 9) or Cost Estimating or Budgeting (Unit 10)? How can we know how much contingency to build into our durations or cost estimates? And how about adding activities to MITIGATE or AVOID risk events or to EXPLOIT opportunities?

O Unit 7- Managing Resources:



If we don't know the number of resources available, their productivity, and their costs, wouldn't that impact our decision to "Make or Buy"? If resources of any type are scarce or in short supply or there are problems (risks), isn't that something we should consider outsourcing or subcontracting to specialists who do it every day?

O Unit 8- Managing Contracts:



Given we know that the resources are a crucial input to the "Make or Buy" or "Insource vs. Outsourcing" decision once we have decided to outsource (subcontract) work. As noted, if we know the risks and opportunities and decide to "Make or Buy," we can build in buffers or contingencies into the riskier tasks, and if an assignment is perilous, we can schedule it at a less risky time. (i.e., we

943 don't want to be doing tower erections during hurricane or typhoon season?)

Unit 9- Managing Planning & Scheduling:



While "planning and scheduling" happen at some level of granularity as part of each phase of the asset life span until we determine what resources are available and their productivity (Unit 7) and know what work packages have been outsourced or subcontracted and which ones we are doing "in-house."

949

© **⊕ ⑤** Attribution-ShareAlike 4.0 International (CC BY-SA 4.0)

Researched and Compiled by PTMC and Dr. Paul D. Giammalvo

Unit 10- Managing Cost Estimating and Budgeting:



954

963

969

984

Why do we do planning and scheduling before we do Cost Estimating and Budgeting? Again there is nothing like applying "common sense" to get the answer. Having worked in Alaska's North Slope, where the average temperature is -20F and can drop to -60, placing concrete in the winter is 3+ times more expensive than putting it in the summer. Doesn't it make sense to try to do all

your concrete placing during the summer, and if the client insists on having you place it during the winter, you price it accordingly? Or how about trying to lay fiber optic cable underground in the tropics during the rainy season?

Unit 11- Managing Progress:



Until or unless we have produced an "accurate, precise and reliable" cost and resource-loaded CPM schedule, how can we possibly manage the project effectively? The Cost and Resource Loaded CPM schedule produces the "S Curve" that is known as the "Performance Measurement Baseline," and that should be done before the OWNER even issuing the "Notice to Proceed" (NTP)

O Unit 12- Managing Change:



While change can happen at any time, as we know from Figure XX, the later the change occurs in the Asset Life Span, the riskier and more expensive it can become. Usually, the change management processes are included in the contract between the Owner and the Contractor, so the earlier we can start to plan for changes, the easier it will be to manage them as the project approaches the end,

975 when the disputes and claims start.

976 O Unit 13- Managing Databases:



Given that, especially for CONTRACTORS, today's cost and productivity data are being used to price and bid tomorrow's projects. The databases for both CONTRACTOR and OWNER must be kept current up to date. Why owners? To prepare a BUSINESS CASE, don't owners need current prices and the trends of those prices to create a valid business case? At least in construction, with the

982 growing use of Building Information Modeling (BIM), the creation and updating of these databases become 983 an essential skill set and an OPPORTUNITY for those ENTREPRENEURS.

Unit 14- Managing Forensics:



This involves at least the Owner and Prime Contractor and may involve subcontractors and vendors, and that is to determine whether or not the project did or did not meet their contractual objectives in undertaking the project. For the Contractor, this can often be done within weeks of receipt of the final payment, including retention. For the Owner, this may take months or even years



Researched and Compiled by PTMC and Dr. Paul D. Giammalvo

- 990 as the revenues or savings realized from the ASSET the project created have to pay back the investment 991 before calculating whether the Asset created by the projects did or did not deliver the desired "benefits."
- 002. Keep in mind that at this level, there is a practical or "common conce" reason for learning these tools and
- 992 Keep in mind that at this level, there is a practical or "common sense" reason for learning these tools and
- 993 techniques in a sequence; in actual practice, they overlap, and there is CONSIDERABLE feedback and
- 994 interactions between all the Units. However, at least initially, following them step by step is a great way to
- 995 learn how to apply them if and when conditions change, which they will.
- 996 While all examples are shown for PHYSICAL assets, does anyone lack the imagination to adapt this thinking
- 997 to knowledge-based assets? Aren't we already experimenting with self-correcting software? Or doesn't
- 998 Artificial Intelligence require this same type of "modular" thinking?

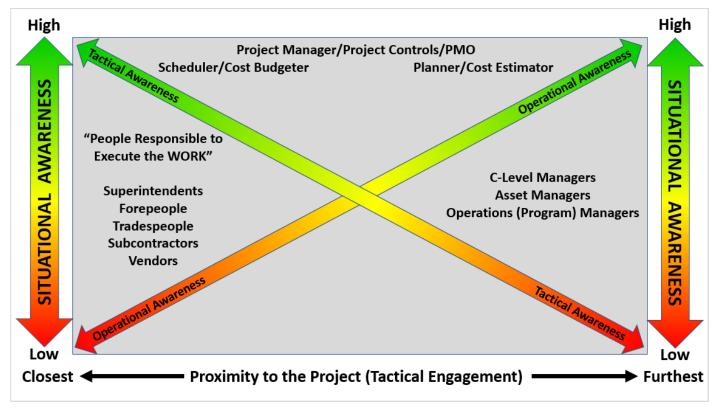
999

1000

✓ CENTRALIZED PLANNING vs. DECENTRALIZED EXECUTION

Field Marshall Helmut von Moltke told us way back in 1861-1867 that "<u>no plan survives first contact with</u> the enemy," and more recently, General Dwight Eisenhower told us in 1950 that "<u>plans are useless, but</u> planning is essential."

1004 So what does that mean in the context of Applied Project Management in general and Project Controls or 1005 Project Management Offices specifically?



1006 Figure 25- Situational Awareness Matrix (Adapted from Lt. Col. Paul Maykish)



Researched and Compiled by PTMC and Dr. Paul D. Giammalvo

1007 Continuing forward using "Lessons Learned" from the military and reinforcing what we showed in Figure 5, 1008 introducing the 4 "Actors" in our "play," we can start to understand and appreciate that the PROJECT 1009 TEAM has a COMMUNICATIONS responsibility to translate the OPERATIONAL needs, wants and 1010 expectations of the C-Level, Asset, and Operations people who are FUNDING the projects into TACTICAL 1011 decisions necessary for those in the field who are responsible to PHYSICALLY EXECUTE the work and in 1012 return ensure that those on the front lines have the RESOURCES (= ASSETS) they need to stay within 1013 budget and on schedule. 1014 Conversely, the Project Controls team is responsible to COMMUNICATE what problems or constraints that 1015 the FIELD is experiencing and what they need to overcome these challenges that go beyond the authority 1016 or capabilities of the project team to the appropriate DECISION MAKERS, in particular the ASSET 1017 MANAGERS, as those are the FUNCTIONAL or LINE MANAGERS who control the ASSETS that the people in 1018 the field need- People, Money, Knowledge/Information, Physical (Equipment, Tools, Software) and even in 1019 some cases, Intangible RESOURCES or ASSETS. 1020 Explained another way, applying this tested and PROVEN approach, it means that the person or persons 1021 who have the most SITUATIONAL AWARENESS are the people who make DECISIONS that most affect those 1022 elements that are important to THEM. This means the Planners/Schedulers and Cost Estimators/Budgeting 1023 are not there to make decisions but are the people responsible for FACILITATING COMMUNICATIONS and 1024 UNDERSTANDING between the STRATEGIC DECISION MAKERS and the TACTICAL DECISION MAKERS in the 1025 field. 1026 1027 As shown in Figure 5, the PLANNER/COST ESTIMATOR is more focused on defining the STRATEGIC 1028 objectives (WHAT and WHO), while the SCHEDULER/COST BUDGETING is more focused on the TACTICAL 1029 aspects- WHEN, HOW, and HOW MUCH. This will be covered in more detail when we get to Unit 9-1030 Managing Planning and Scheduling. 1031 1032 1033 1034 1035 1036 1037 1038 1039 1040



Researched and Compiled by PTMC and Dr. Paul D. Giammalvo

1041 ✓ Why Adopt a "Lego Block" Analogy?

- 1042 Having been involved recently in a heated debate over the topic of "COMPLEXITY" in project management, the
- 1043 question of whether projects that are "COMPLEX" in any different from projects that are merely "LARGE" or
- 1044 "EXPENSIVE" or "COMPLICATED" or "TIME-CONSUMING."
- 1045 Having come from the trades, I counted up the "TOOLS" required by Electricians, Plumbers, Carpenters, Mechanics,
- 1046 and Surgeons, and the total, including both hand tools and electric-powered hand tools and the total becomes
- 1047 around 100 for a well-equipped self-employed tradesman or found in an operating theater. (Some are unique, but
- 1048 many are generic to all trades)
- 1049 As the two primary TEXTBOOKS we have been using in our competency development courses for 35+ years are:
- 1050 1) Humphrey's "Project Management using Earned Value Management, 4th
- 1051 Edition" https://www.amazon.com/Project-Management-Using-Earned-
- 1052 Value/dp/0996547940/ref=sr 1 1?s=books&sr=1-1 and
- 1053 2) "Engineering Economy 17th Edition", by William Sullivan, Elin Wicks, C
- 1054 Koelling- https://www.amazon.com/Engineering-Economy-17th-William-
- 1055 Sullivan/dp/0134870069/ref=sr 1 1?s=books&sr=1-1
- 1056 We counted the TECHNIQUES associated specifically with "Integrated Asset, Portfolio, Programme, and Project
- 1057 Management," and we counted ~200 "TECHNIQUES," understanding that many of the same TECHNIQUES associated
- 1058 with GENERAL business.
- 1059
 1060 So if there are ~100 TOOLS and ~200 TECHNIQUES in total, are there any tools or techniques required for a COMPLEX
- 1061 project vs. a LARGE or EXPENSIVE or TIME-CONSUMING or COMPLICATED project? And there was nothing indicating
- 1062 that COMPLEXITY had any impact on the TOOLS or TECHNIQUES.
- 1064 Recent research on the topic of COMPLEXITY (Nicolas Perony | TEDxZurich 2013 October 2013) also seems to indicate
- 1065 that "Complex systems that have many interacting parts, BUT the rules that govern are simple. What makes it
- 1066 unique is that the results are emergent- that the predictable behavior of the system is not the results of the
- 1067 individual rules but, to quote Aristotle, "the results of the whole are greater than the sum of the parts."
- 1068

- 1069 So given we only have ~100 TOOLS and ~200 TECHNIQUES and the only difference between "COMPLEX," "LARGE,"
- 1070 "EXPENSIVE," "COMPLICATED," and "TIME-CONSUMING" lies in the number of tools or expense of the tools &
- 1071 repetition of the techniques, then why doesn't that lend itself to the adoption of the "Lego Block" concept? That if
- 1072 we had a "Lego Blok" for each tool and technique, and Lego blocks of different sizes, colors and expense, that we
- 1073 could construct the object of ANY project ("the ASSET") in any configuration?
- 1074
- 1075 INSTEAD of arguing over which form of "agile" is best, maybe our IT colleagues need to spend more time studying
- 1076 history and seeing how they can adapt what history has taught us for use in today's world.



Researched and Compiled by PTMC and Dr. Paul D. Giammalvo



1077 Figure 26- Conceptual Rationalization for Using the Lego Block Analogy

1078 Figure 26 illustrates the thinking behind why the Lego Blocks analogy was adopted, with each Lego Block 1079 representing a single "tool" or "technique" associated with integrated Asset, Portfolio, Program, and 1080 Project Management are, for all intents and purposes, the same as those used in operations and general 1081 management given the difference between operations, program and project management lies in the fact 1082 that projects and programs have a defined end versus operations being open-ended, thus the ability to 1083 configure or adapt these tools and techniques into just about any size, complexity, or type of project. This 1084 "fit for use" concept helps to answer the question "How do you eat an elephant?" and the answer is "One 1085 bite at a time." If you break a project- ANY project, into small enough "work packages," sooner or later, 1086 you can "plan, execute, control, and close it." While once again being construction-oriented, is anyone 1087 willing to admit they lack the imagination or ability to innovate by adapting this thinking to YOUR project?

At the same time, given that many of the tools and techniques are coming from general management, doesn't it make sense to learn how to use those tools then and adequately learn any tools/techniques that are unique to your specific trade, profession, or occupational specialty on a "just-in-time" basis as you

1091 progress through your career?

This book is unique. Unlike PMI, IPMA, AACE, and APM/APMG, we differentiate between the OWNER and CONTRACTOR organizations' perspectives and explain both points of view in many cases that are significantly different in terms of objectives and procedures. However, the TOOLS AND TECHNIQUES are used by everyone.



Researched and Compiled by PTMC and Dr. Paul D. Giammalvo

1096 SUPPLEMENTAL/SUPPORTING REFERENCES FOR UNIT 1- GOVERNANCE AND INTEGRATION Miller Kelsey (2019) "Management." 1097 Proctor, James (2021) "Ten Business Process Best Practices" 1098 1099 BEM (2016) "Process Mapping Best Practices: What's In A Process Map?" APQC (2020) "Best Practices in Process Improvement: The Seven Tenets of Process Management" 1100 Rever (2019) "6 Continuous Improvement Tools & Techniques" https://reverscore.com/continuous-1101 improvement-tools/ 1102 ASQ (N.D) "Continuous Process Improvement Model" 1103 1104 Mulholland, Ben (2018) What is Continuous Process Improvement and How to Use it." Lt Col Alan Docauer, USAF (2014) Peeling the Onion Why Centralized Control / Decentralized 1105 **Execution Works** 1106 1107 Sandeep Mulgund, Ph.D. (2021) Evolving the Command and Control of Airpower 1108 AIR FORCE DOCTRINE PUBLICATION (AFDP) 3-70 STRATEGIC ATTACK (2019) "Decentralised 1109 **Execution and Centralized Planning**" 1110 SUPPLEMENTAL TEMPLATES FOR UNIT 1- GOVERNANCE AND INTEGRATION Courtnell, Jane (2020) "Process Improvements: Your Ultimate Toolkit With 17 Free Templates" 1111 NASA Information Technology Program and Project Management Requirements 1112 Rockwell International (1993) "Continuous Improvement- Transforming Yesterday's Reality into 1113 Tomorrow's Vision" 1114 US Dept of Energy (Updated 2018) 4 Project Execution Plan Templates from REAL PROJECTS 1115 Nicolas Perony | TEDxZurich 2013 October 2013 "Complexity Explained" 1116 https://www.ted.com/talks/nicolas_perony_puppies_now_that_i_ve_got_your_attention_complexity_theor 1117 1118 у/ 1119 RELEVANT PRINCIPLES, PHILOSOPHIES, OR TENETS FOR UNIT 1- GOVERNANCE AND INTEGRATION Project Management is PROCESS-based, and the closer we get to where the work is done, the more 1120 specific and unique the processes become. 1121 1122 Shared accountability = No Accountability To be held accountable, a person needs to have "reasonable" control over the events or outcomes 1123 AND needs the formal authority to act to exploit or prevent them. 1124 1125 "If you always do what you have always done, you will always get what you always got" (Henry 1126 "Doing the same things over and over again but expecting different results is the definition of 1127 INSANITY" (Albert Einstein) 1128 1129 1130 ARTIFICIAL INTELLIGENCE/MACHINE LEARNING FOR UNIT 1- GOVERNANCE AND INTEGRATION

The Agility Effect (2020) "How Big Data and AI will Optimize Continuous Improvement."

Valdes, Miguel (2017) "Intelligent continuous improvement, when BPM meets AI."



1131

Researched and Compiled by PTMC and Dr. Paul D. Giammalvo

- 1134 ✓ Knowledge Management- "Lessons Learned" and "Continuous Process Improvement"
- 1135 Despite PMI's efforts to get away from a process-based approach in favor of a principle-based model,
- 1136 integrated Asset, portfolio, program, and project management is now and always will be a PROCESS-based
- 1137 approach that is governed by principles. And many of these principles have evolved into what we know as
- 1138 "best tested and proven" practices, many of which are generic, applying to any/all projects, such as the
- 1139 need for standardized, multi-dimensional Work Breakdown Structures (WBS) and Cost Breakdown
- 1140 Structures (CBS) to those that are unique to a single sector or even a project within that sector.
- 1141 As one of the Five "Asset Classes" is Knowledge and as we increasingly are "initiating, planning, executing,
- 1142 controlling and closing" projects where the "asset" (the product of the project) is not tangible but
- 1143 intangible, we need to be very careful to learn the lessons from 6000+ years known by creating mostly
- 1144 PHYSICAL assets and start to ADAPT those "best tested and proven" tools & techniques for a knowledge-
- 1145 based world.
- 1146 Figure 27 explains as and entirely as possible what the elements that go into a process-based approach,
- 1147 where we have "ingredients" or "raw materials" and then applying the appropriate tools and techniques to
- 1148 these ingredients, we can transform them into a finished product, that can become an input to another
- 1149 follow on process or when finished, is classified as an ASSET, which is turned over to operations to be sold
- 1150 or otherwise exploited to generate a favorable return on investment or return on assets, as the case may
- 1151 be.
- 1152 We see the most significant differences between this level's different applications or contexts of applied
- 1153 project management. This is where the inputs, tools & techniques, and outputs to fly a plane from City A
- 1154 to City B, removing an inflamed appendix, designing, and building a bridge become incredibly unique and
- 1155 different. This is the most solid evidence for claiming that projects are "unique" one-time events. Even
- 1156 flying a plane from City A to City B, which is common to nearly all other "Projectized Operations," is
- 1157 "unique" (See Figure 11, Element 11.7.4)
- 1158 ✓ Different plane
- 1159 ✓ Different pilot/crew
- 1160 ✓ Different Weather and Winds
- 1161 ✓ Different number of passengers
- 1162 ✓ Different total weight and balance



Researched and Compiled by PTMC and Dr. Paul D. Giammalvo



1164 Figure 27 – Typical Process Mapping from 100 Meters

Deming's "Plan-Do-Study-Adjust" (PDSA) Cycle as the basis for their quality control and continuous process improvement. As this model is appropriate for an OPERATING environment, where the scope of work is essentially unchanged, and the processes are repetition, the question is whether there is a model that is more appropriate for a PROCESS based approach, where the scope of work is less clearly defined than in operations and where the processes are not always precisely repetitive. Based on both implicit and explicit knowledge, we propose the Double Loop Learning model, developed by Chris Argyris and Doug Schon in their book "Organizational Learning." (1978)²¹. Why? Because while Shewhart and Demining were applying their method to factory operations, Argyris and Schon talked about how ORGANIZATIONS learn. We leave it up to you to decide which one is "best" or "more appropriate" for your specific application. Still, it should give you something to consider, especially if what you have been doing is NOT working, which, judging by much of the research or even watching the nightly news, seems to be familiar and growing worse as projects become more extensive and complex.

1165 For whatever reasons, PMI, AACE, and IPMA have all embraced Shewhart's "Plan-Do-Check-Act" (PDCA) or

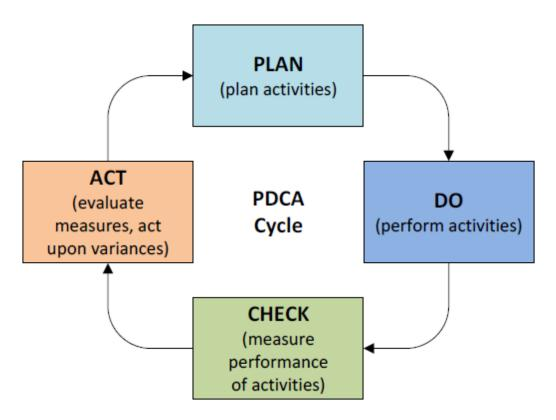
²¹ Argyris, C., & Schon, D. (1978). Organizational learning: A theory of action perspective. Reading, MA: Addison-Wesley.



50 of **66**

Researched and Compiled by PTMC and Dr. Paul D. Giammalvo

1178 We believe this approach is more appropriate to support ORGANIZATIONAL change than the 1179 Shewhart/Deming Cycles.



1180

1181 Figure 28- Shewhart's "Plan-Do-Check-Act" Cycle (PDCA) and Deming's "Plan-Do-Study-Act" (PDSA)

1182 Cycle.²²

1183 As training providers in "Applied Asset Portfolio, Program, and Project Management" methodologies for

1184 over 30 years, we have learned that storytelling is the most potent and effective way to teach project

1185 management.

1186 However, to be effective, you need to have people who have legitimate stories to tell. No matter how good

1187 a storyteller is, they cannot "fake" experiences. It doesn't take long before trainers who embellish their

1188 own experiences or, worse yet, try to use others' experiences quickly discover and lose credibility with

1189 their students/clients.

1190 This is why 2, 3, and even four-day courses are not worth the money. Not only are we faced with the

1191 "Forgetting Curve," but if people fail to start practicing what they have learned under the watchful eyes of

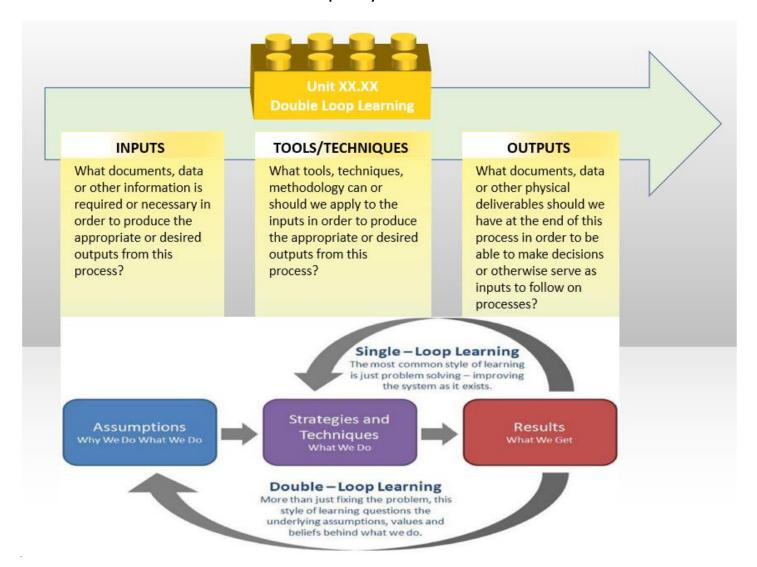
1192 a trained and experienced facilitator,

1193

²² Deming Institute (2022) https://deming.org/explore/pdsa/



Researched and Compiled by PTMC and Dr. Paul D. Giammalvo



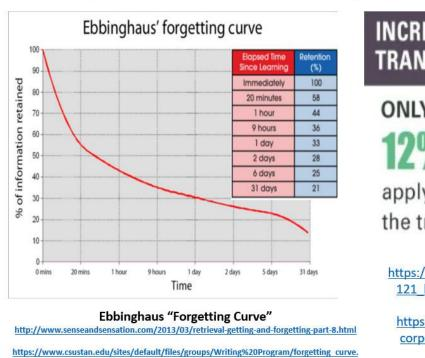
- 1195 Figure 29– Process Mapping from 100 Meters Showing Continuous Process Improvements
- 1196 Figure 29 shows how PMI and AACE (and many other professional societies) have adopted Shewhart's
- 1197 "Plan-Do-Check-Act" Cycle PDCA / and Deming's "Plan-Do-Study-Act" PDSA Cycle
- 1198 Which of these two approaches do YOU think makes more or the most sense in the context of an
- 1199 integrated asset, portfolio, program, and project environment?



Researched and Compiled by PTMC and Dr. Paul D. Giammalvo

1200 ✓ Knowledge Management- Why Short Courses are NOT a Good Investment

Why 2, 3, 4 or Even 5 Day Courses DON'T WORK...





"Application Curve"

https://www.hbs.edu/faculty/Publication%20Files/16-121 bc0f03ce-27de-4479-a90e-9d78b8da7b67.pdf

https://www.shiftelearning.com/blog/statistics-oncorporate-training-and-what-they-mean-for-yourcompanys-future

1201 Figure 30- Why Short Duration Courses are NOT Cost Effective.

- 1202 Under the heading of "Knowledge Management," it is worth noting that while incredibly popular, two,
- 1203 three, four, and even five-day courses are largely ineffective and waste time and money. This will be
- 1204 covered in more detail in Unit 2—Managing People, but keep in mind that when talking about Knowledge
- 1205 Management, we need to remember what does and does not result in "Value for the Money" or "generate
- 1206 a favorable return on training investment."

1207 SUPPLEMENTAL/SUPPORTING REFERENCES FOR UNIT 1- GOVERNANCE AND INTEGRATION

- 1208 Ten Recommendations from the US Government Accountability Office (GAO) to NASA on how to improve
 - 209 their Lessons Learned process
- 1210 "Lessons Learned" from the 1918 Spanish Flu Epidemic-
- 1211 Health Services and Delivery Research, No. 3.4. White S, Wastell D, Smith S, et al. Southampton (UK): NIHR
- 1212 Journals Library; 2015 Feb. "Lessons Learned from the UK's National Institute of Health"
- 1213 Ronald Moen, Clifford Norman (ND.) <u>History and Evolution of Shewhart and Deming's PDCA/PDSA Cycles</u>
- 1214 Maestro (2019) "The Importance of Storytelling in Effective Learning"
- 1215 Delen, Dusen, et al. (2013) "A comparative analysis of machine learning systems for measuring the impact of
- 1216 knowledge management practices."

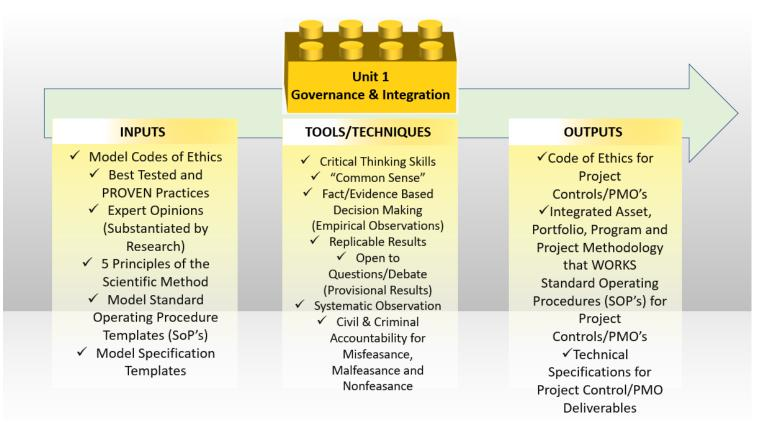


Researched and Compiled by PTMC and Dr. Paul D. Giammalvo

1218	SUPPLEMENTAL TEMPLATES FOR UNIT 1- GOVERNANCE AND INTEGRATION
1219	NASA Management Community
1220	Introducing Knowledge Management at NASA
1221	APQC (ND) "Knowledge Management Tools and Templates"
1222	
1223	RELEVANT PRINCIPLES FOR UNIT 1- GOVERNANCE AND INTEGRATION
1224	The most effective method of capturing Lessons Learned and passing them down is storytelling, as
1225	evidenced in the Bible and Q'uran using parables.
1226	
1227	ARTIFICIAL INTELLIGENCE/MACHINE LEARNING FOR UNIT 1- GOVERNANCE AND INTEGRATION
1228	CIO Review (2020) "How Machine Learning Helps Knowledge Management"
1229	SAS Institute (ND) "Machine Learning Primer"
1230	
1231	 Process Mapping from 100 Meters
1232	This book was designed as a "How To Do It" instruction manual for project controls and project
1233	management offices (PMOs). Given that projects continue to fail, much of what is being put forward here is
1234	the first step to process improvement.
1235	With PMI struggling to change their PMBOK Guide 7 th Edition and growing battles between the different
1236	factions of "Agile" or "agile" with little or no improvements in IT project success rates yet on the other and
1237	some relatively impressive success rates developing a Covid-19 vaccine as a result of Trump's leadership
1238	there is no shortage of "Lessons Learned" that we can/should be taking advantage of.



Researched and Compiled by PTMC and Dr. Paul D. Giammalvo



12Bigure 31- Process Mapping, 100 Meters View Showing Unit 1- Governance Inputs, Tools & Techniques, and 1240 Outputs

1241 O INPUTS TO UNIT 1- GOVERNANCE AND INTEGRATION

- 1242 There is no shortage of research indicating that project management is not working, particularly on large,
- 1243 complex projects.
- 1244 Here is a partial list of credible research that indicates that project management as currently being
- 1245 delivered is broken. In many instances, it provides us with root cause analysis and corrective or remedial
- 1246 actions.
- 1247 With COVID-19, we are experiencing a whole new set of working conditions that will undoubtedly make
- 1248 things worse for ALL managers—asset, Portfolio, Program and Project, and Project Control/PMO
- 1249 Practitioners.

1250 • Model Codes of Ethics-

- 1251 The Code of Ethics we have adopted and recommend others consider adopting is the model Code of Ethics
- 1252 developed by the Society of Corporate Compliance and Ethics- (SCCE)
- 1253 Please pay close attention to Paragraph R1.4 and consider how this will almost surely impact those of us
- 1254 working in project controls.



Researched and Compiled by PTMC and Dr. Paul D. Giammalvo

Expert Opinions

1255

1256

1257

1258

1259

- Glenn Butts, NASA (2010) "Megaprojects- A History of Denial."
- Prof. Bent Flyvbjerg, Oxford University (2011) "Over Budget, Over Time, Over and Over again" and (2017) "Sue, the Forecaster."

What are the ROOT CAUSES...??

- Humans have been "initiating, planning, executing, controlling and closing projects in construction, entertainment and new product development sectors for
- In that time, SURELY we have or at least should have learned WHAT to do and HOW to go about doing it so the project finishes on time and within budget.
- There is no shortage of sound research showing us HOW or WHY projects fail, having been identified by Glenn Butts (NASA) over 10 years ago https://is.gd/Mzo3rz and Bent Flyvbjerg (Oxford) http://bit.ly/2wDnh4e; http://bit.ly/2eEugA2 and http://bit.ly/1ly0JDu and EC Harris/Arcadis Annual Construction Dispute Review- https://is.gd/giiuW8

5. Masterbuilder Leadership

Learn from master builders, i.e., project managers with proven track record of building on time, on budget, and on benefits

What are their heuristics?

Improve your

What are their programmatics?

leadership; grov Master Builders

your organisation

Stairway to Success

3. Reference Class Forecasting

Reduce front-end bias of projet Identify and

Delusion

Deceptions

Black Swan Blindness

Quantify unkno

Align incentives

Flyvbjerg, "From Nobel Prize to

Project Management", PMJ, 2006

2. Due Diligence

1. Benchmarking

Benchmark against your own previous

projects, your pee

Improve resource

1262

1263

1264

1269

Scrutinize your own and your forecasters' planning Know how likely estimated costs, benefits, and schedules are to actually

Quantify project viability in different scenarios

IJPM.

actually materialize

How Do We Underestimate? - Let Me Count The Ways -

1. OMIT PROBABLE SCOPE from estimate

2. OMIT POSSIBLE RISKS from analysis

Internal & External

RAND Study - Reason for 74% of Cost Growth 3. UNREALISTIC, OPTIMISTIC assumptions

4. Use historically LOW ESCALATION projections

RAND Study – Reason for 11.2% of Cost Growth

5. Issue cost estimates in BASE YEAR dollars

Estimates should be in then year dollars (escalated to year in which it is spent)

6. Many estimates NOT PREPARED BY A BONA FIDE ESTIMATOR

Everyone's a estimator

· Being certified no guarantee of having necessary experience

7. REWARD failure, PUNISH honesty

8. NOT ENOUGH TIME to prepare CREDIBLE estimates

Time often spent doing "what if" exercises, or splitting dollars into arbitrary buckets

1260 Figure 32- "Root Cause" Analysis and Recommendations from Butts and Flyvbjerg

4. Black Swan Management

Identify anti-fragilities

complexity

Reduce technical

Flyvbjerg & Budzier, "Why Your IT Project Might Be

Riskier Than You Think", HBR, 2012

Think carefully about reducing scale (physical and especially temporal)

- ✓ IPMA/KPMG/AIPM "Status Report" (2022) 1261
 - ✓ Arcadis Global Construction Disputes Report (2023)
 - ✓ Ed Merrow, IPA (2012) "Megaprojects"
 - ✓ Caletka Anthony (2017) "Buck the trend: Project intervention and profitability."

1265 Given that construction, with a history dating back to the pyramids of Egypt, we have to ask WHY, with 6000+ years 1266 of history behind us, why are we still having problems with projects "failing"- defined to be late, over budget, with 1267 quality problems, and in many cases, failure of the Asset being created or produced by the project to deliver the

1268 "benefits" or other returns on investment or return on assets that the project was undertaken to provide?

✓ The Five Principles of the Scientific Method-

1270 With PMI moving to a PRINCIPLE based 7th Edition, given that the "Scientific Method" has been around for

1271 close to 1000 years and has brought us hundreds of thousands of new products and given that "agile" in all

1272 its combinations and permutations is nothing more than the "Scientific Method" provided a new color



Researched and Compiled by PTMC and Dr. Paul D. Giammalvo

- 1273 lipstick, we are advocating that practitioners go back and adopt the <u>5 Attributes of the Scientific Method</u> in the research and writing of this book.
- 1275 o Empirical Observation
- 1276 The scientific method is empirical. It relies on direct observation of the world and disdains hypotheses that
- 1277 contradict observable facts. This contrasts with methods that rely on pure reason (including those
- 1278 proposed by Plato) and procedures that depend on emotional or other subjective factors.
- 1279 Replicable Experiments
- 1280 Scientific experiments are replicable. That is, if another person duplicates the investigation, he or she will
- 1281 get the same results. Scientists are supposed to publish enough of their method so that another person
- 1282 with appropriate training could replicate the results. This contrasts with methods that rely on unique
- 1283 experiences to a particular individual or a small group of individuals.
- 1284 o Provisional Results
- 1285 The results of the scientific method are provisional; they are (or ought to be) open to question and debate.
- 1286 If new data contradict a theory, that theory must be modified. For example, the phlogiston theory of fire
- 1287 and combustion was rejected when the evidence against it emerged.
- 1288 Objective Approach
- 1289 The scientific method is objective. It relies on facts and the world as it is rather than on beliefs, wishes, or
- 1290 desires. Scientists attempt (with varying degrees of success) to remove their biases when making
- 1291 observations.
- 1292 Systematic Observation
- 1293 The scientific method is strictly systematic; it relies on carefully planned studies rather than random or
- 1294 haphazard observation. Nevertheless, science can begin from some random observation. Isaac Asimov said
- 1295 that the most exciting phrase to hear in science is not "Eureka!" but "That's funny." After the scientist
- 1296 notices something funny, he or she proceeds to investigate it systematically.
- 1297 TOOLS & TECHNIQUES TO UNIT 1- GOVERNANCE AND INTEGRATION
- 1298 Critical Thinking Skills
- 1299 The very essence of the "scientific method" is based on "observable facts." And the facts are crystal clear
- 1300 that what we are doing is not working. As Einstein told us, "doing the same things over and over again but
- 1301 expecting different results is the definition of insanity." When will we follow our advice, go back and
- 1302 establish what has been tested and proven to work for the past 6000+ years, and then adapt it to take
- 1303 advantage of today's technology?
- 1304 o "Common Sense"



Researched and Compiled by PTMC and Dr. Paul D. Giammalvo

- This book has adopted the LEGAL definition of "Common Sense." Black's Law Dictionary defines "common sense" as "Sound practical judgment; that degree of intelligence and reason, as exercised upon the relations of persons and things and the ordinary affairs of life, which is possessed by the generality of mankind, and which would suffice to direct the conduct and actions of the individual in a manner to agree with the behavior of ordinary persons."23
- 1310 This book proposes that we start by adopting the same legal standards as those applied in "professional liability" or "professional negligence" cases. The Judicial Council of California Civil Jury Instructions (2020 edition) defines the "Standard of Care" for PROFESSIONALS being:
 - "A/An] [insert professional] is negligent if [he/she/nonbinary pronoun] fails to use the skill and care that a reasonably careful [insert professional] would have used in similar circumstances. This level of skill, knowledge, and care is sometimes referred to as "the standard of care." [You must determine the level of skill and care that a reasonably careful [insert professional] would use in similar circumstances based only on the testimony of the expert witnesses[, including [name of defendant],] who have testified in this case.]²⁴
 - Fact/Evidence-Based Decision Making (Empirical Observations)
- 1321 Unfortunately, especially on social media, anyone who has access to a mobile device and a Wifi hotspot 1322 can publish unsupported and, in many cases, unsupportable OPINIONS, with not even an attempt to 1323 justify, rationalize, or explain any basis to back up what they have to say.
- 1324 PMI has a fairly robust Code of Ethics on "Honesty" that states:
 - 5.1 Description of Honesty

1313

1314

1315

1316

1317

1318 1319 1320

1325

1326

1327

1328

1329

1330

1331

13321333

1334

1335

1336

- Honesty is our duty to understand the truth and act truthfully in our communications and conduct.
- 5.2 Honesty: Aspirational Standards As practitioners in the global project management community:
 - 5.2.1.1 We earnestly seek to understand the truth.
 - 5.2.1.2 We are truthful in our communications and our conduct.
 - 5.2.1.3 5.2.3 We provide accurate information promptly.
- Comment: These provisions imply that we take appropriate steps to ensure that the information we base our decisions upon or provide to others is accurate, reliable, and timely. This includes having the courage to share bad news even when it may be poorly received. Also, when outcomes are adverse, we avoid burying information or shifting blame to others. When results are positive, we avoid taking credit for the achievements of others. These provisions reinforce our commitment to being both honest and responsible.
 - 5.2.1.4 We make commitments and promises, implied or explicit, in good faith.
 - 5.2.1.5 We strive to create an environment in which others feel safe to tell the truth.

²⁴ The Judicial Council of California Civil Jury Instructions (2020 edition) https://www.justia.com/trials-litigation/docs/caci/600/600/



²³ Black's Law Dictionary Definition of "Common Sense"

Researched and Compiled by PTMC and Dr. Paul D. Giammalvo

- Honesty: Mandatory Standards As practitioners in the global project management community, we require the following of ourselves and our fellow practitioners:
 - We do not engage in or condone behavior designed to deceive others, including but not limited to making misleading or false statements, stating half-truths, providing information out of context, or withholding information if known, would render our statements as misleading or incomplete.
 - We do not engage in dishonest behavior with the intention of personal gain or at the expense of another.
- Comment: The aspirational standards exhort us to be truthful. Half-truths and nondisclosures intended to mislead stakeholders are as unprofessional as affirmatively making misrepresentations. We develop credibility by providing complete and accurate information.
- 1350 Based on PMI's marketing materials about their PMP and the postings by their PMP Certified "Leaders,"
 1351 ignore this part of the Code. They won't even hold their organization HQ accountable for violations, much
 1352 less their own "thought leaders." How much longer are we going to tolerate the blatant hypocrisy of not
 1353 only PMI but other supposedly "not-for-profit" professional societies?
- 1354 Here is what PMI claims about its PMP

1339

1340

1341

1342

1343

1344

1345

1346

1347

1348

1349

1360 1361

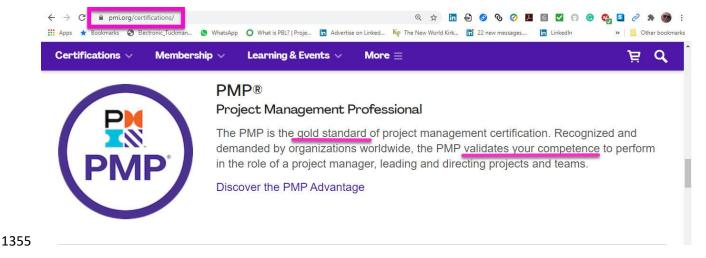
1362

1363

1364

1365

1366



1356 Figure 33- PMI's Marketing Claims About their PMP

And here is the crucial part of what one of the PMP's Founding Fathers, Lee R. Lambert, had to say on LinkedIn: (Posting has since been taken down, but we have a full copy of the original posting for anyone interested)

The answer is obvious to most. Possessing the PMP shouts to the world that you have passed a comprehensive exam and confirmed that you are aware of and understand the processes, terms, tools, and techniques represented in the PMI's Guide to the Project Management Body of Knowledge. THAT'S IT!! Passing the PMP exam does not confirm that you are an accomplished project manager with a long history of leading successful projects. To claim or even imply that earning the PMP is any more than an indicator of general Knowledge in the field is questionable. The PMP may open the door to opportunities to prove a project manager's skill, but it does not replace hands-on experience as a project manager. Maybe the



Researched and Compiled by PTMC and Dr. Paul D. Giammalvo

- acronym should be PPMP (Potential Project Management Professional), similar to the EIT (Engineer In Training). As the PPMP demonstrates the capability of successfully leading projects, it morphs into the PMP.

 Over the years, the PMP Certification's success has become one of PMI's claims to fame. What the PMP represents has been distorted, misunderstood, and often assumed to be something it isn't. Let me repeat: the PMP does not confirm project management competency. No matter how many times you say it does, the PMP does NOT confirm project management competency!
- 1373 And here are the requirements from the US Federal Trade Commission's "truth-in-advertising rules" that apply to advertisers.
 - ✓ Under the US Federal Trade Commission Act:
 - Advertising must be truthful and non-deceptive.
 - Advertisers must have evidence to back up their claims and
- 1378 o Advertisements cannot be unfair.

1375

1376

1377

1382

1383

1384

1385

1386

1387

1388

1389

1390

13911392

1393

1394

13951396

So you decide: Is PMI violating its own Code of Ethics? Is PMI violating the letter, if not the intent, of the US "Truth in Advertising" laws? How much longer can you or should you turn a blind eye before you are willing to speak out against it?

✓ Civil & Criminal Accountability for Misfeasance, Malfeasance, and Nonfeasance

- "Malfeasance is a wrongful or criminal act perpetrated by a public official or another person of authority. An act of malfeasance is done intentionally, disregarding the fact that the action is morally or legally wrong and will cause someone harm. The adjective form is malfeasant. The word malfeasance is derived from the French word malfaisance, which means wrongdoing.
- o A misfeasance is a lawful act performed in an unlawful, illegal, or defamatory manner. Generally, misfeasance differs from malfeasance in that the actor does not intend to harm, but the harm comes through the actor's irresponsibility or negligence. The adjective form is misfeasant. The word misfeasance is derived from the French word mesfaisance, meaning to mis-do.
- Nonfeasance is the failure to do something that one is legally responsible for doing. It is an
 intentional failure to live up to one's legal or moral duty in a given situation, a refusal to fulfill
 one's obligation. The adjective form is nonfeasant. The word nonfeasance is derived from the
 French word faisance, meaning an action, and the prefix non—, which means not.²⁵
- 1397 In 2009 and 2010, Glenn Butts, Head Estimator at NASA, published a series of scathing analyses of NASA's cost estimating and scheduling practices. In slide 32, he proposes a pretty radical solution.
- 1399 Yet here we are, 10+ years later, and just now, we are starting to see examples where some people are 1400 being held ACCOUNTABLE for their misfeasance, non-feasance, and malfeasance. As Glenn told us, "Before 1401 things can change, the approach and the consequences must change." Or, to quote Henry Ford, "If you

²⁵ Grammarist Definitions (ND) https://grammarist.com/usage/malfeasance-misfeasance-and-nonfeasance/



60 of **66**

Researched and Compiled by PTMC and Dr. Paul D. Giammalvo

always do what you have always done, you will always get what you always got." So, how much longer are YOU willing to tolerate the use of processes that we know produce failures?

"There Will Be No More Drugs"

- There will be no more cost & schedule overruns
 - Can be compared to saying
- There will be no more drugs in this country
 - If it sounds impossible consider this!

The dictator of small country:

- Appears on national TV and says:
- "There will be no more drugs in this country."
- Everyone laughs at his naiveté and says such a result is impossible.

The next night 2 dozen people were lined up and shot

The dictator appears on TV and says these people were caught with drugs.

This happened every night for the next 2 weeks

- ☑ The number of people shot every night diminished until there were none!
- In-country rehabilitation centers filled up.

Point Before things change - the approach and consequences must change! 32 of 48

1405 Figure 34- Recommendations by Glenn Butts, NASA

- 1406 Curiously enough, isn't this precisely the policy being implemented by President Duarte of the Philippines 1407 today?
- Here are two recent examples where "Project Sponsors" are held financially and criminally accountable for their misfeasance, malfeasance, and non-feasance for their decisions.
 - Texas Power Grid Failure (2021)-
- 1411 o They <u>join Kevin Marsh, CEO of SCANA Corp.</u>, by holding them both CRIMINALLY and FINANCIALLY accountable for their decisions.
- 1413 When will PMI, AACE, and IPMA follow the Guild of Project Controls' lead in making it an ETHICAL
- 1414 VIOLATION to accept or contribute to "Death March" projects knowingly?
- 1415 The Guild based their CoE on the model developed by the Society of Corporate Compliance and Ethics
- 1416 Professionals (SCCE)

1404



Researched and Compiled by PTMC and Dr. Paul D. Giammalvo

1417 These fundamental principles of holding people accountable for their decisions must "flow down" to 1418 project sponsors, managers, and controllers.

1419

1420

1423

1424

1425

14261427

1428

1429

1430

1431

14321433

1434

1435

1436

1437

14381439

1440

1441

14421443

1444

1445

1446

✓ Model Standard Operating Procedures (SOP)

1421 A Standard Operating Procedure (SOP) is a document consisting of step-by-step instructions on how to 1422 execute a task or series of tasks

- o As a minimum, the SoP should contain the following:
 - Title page. This includes 1) the title of the procedure, 2) an SOP identification number, 3) the date of issue or revision, 4) the name of the agency/division/branch the SOP applies to, and 5) the signatures of those who prepared and approved of the SOP. This can be formatted however you like as long as the information is clear.
 - Table of Contents. This is only necessary if your SOP is quite long, allowing for ease of reference. A simple standard outline is what you'll find here.
 - Quality Assurance/Quality Control. A procedure is not suitable if it cannot be checked.
 Provide the necessary materials and details so the reader can ensure they've obtained the desired results. This may or may not include other documents, like performance evaluation samples.
 - Reference. List all cited or significant references. If you reference other SOPs, attach the necessary information in the appendix.
 - Maintaining and Updating your Standard Operating Procedure
 - Test the procedure. Have someone with limited knowledge of the process (or a person representative of the typical reader) use your SOP to guide them.
 - Has the SOP been reviewed by those who perform the procedure? At the end of the day, it doesn't matter what your bosses think of the SOP. It matters to those who do the work.
 - Have all stakeholders reviewed the SOP? Once the team gives you the go-ahead, please send it to your senior managers for final acceptance and endorsement.
 - Once approved, start implementing your SOP. This may involve executing formal training for the affected personnel (e.g., classroom training, computer-based training, etc.), or it may mean your paper is hung up in the bathroom.
 - Make Ensure you include a way to update and improve the process. This will require a feedback loop from the Double Loop Learning process.

14471448

1449 OUTPUTS

A Standard Operating Procedure that people follow and work.

14501451

1452 REFERENCES AND TEMPLATES FOR UNIT 1- GOVERNANCE AND INTEGRATION



Researched and Compiled by PTMC and Dr. Paul D. Giammalvo

- 1453 As we are quickly moving towards the application of Artificial Intelligence, Automation, and Machine
- 1454 Learning in project management, before we can move forward, we need first to figure out what is
- 1455 legitimate "best tested and PROVEN" practices and which ones are marginal and don't consistently
- 1456 produce "acceptable" results.
- 1457 Adam Henshall recently published an OUTSTANDING reference on writing EFFECTIVE Standard Operating
- 1458 Procedures. Here is his 16-step process:
- Use Process Street to manage your standard operating procedures
- Writing standard operating procedures: a quick how-to guide
- Step 1: Understand how you are going to present your SOPs
- <u>Step 2: Gather the relevant stakeholders</u>
- Step 3: Work out your purpose
- Step 4: Determine the structure of your SOP
- Step 5: Prepare the scope of the procedure
- Step 6: Use a consistent style
- Step 7: Use correct notation, if applicable
- Step 8: Work out all the necessary steps of the process
- Step 9: Try to assess potential problems in the process
- Step 10: Determine metrics against which the SOPs can be judged
- Step 11: Test the process
- Step 12: Send the process to superiors
- Step 13: Clarify the method of optimizing the process
- Step 14: Run a risk assessment on your process
- Step 15: Consider creating a flow diagram
- Step 16: Finalize and implement the SOPs
- Examples of Process Street's fully-written and usable SOPs
- Ensure your SOPs adhere to ISO standards
- 1480 And here is a source for all the <u>TEMPLATES</u> he recommends:
- 1481 Trying to automate a broken system makes absolutely no sense.
- 1482 ✓ Model Standard PMO Specifications



Researched and Compiled by PTMC and Dr. Paul D. Giammalvo

- 1483 Here is the "go-to" source for showing us how to create STANDARDIZED specifications. The Construction
- 1484 Specifications Institute (CSI) has been around for 75 years and is the preeminent source for structuring
- 1485 specifications, so they appear only once in the contract documents.
- 1486 More importantly, as we get into the following Units: 6- Managing Scope, 7- Managing Planning and
- 1487 Scheduling, 8-Managing Cost Estimating and Budgeting, and 13- Managing Databases, you will see their
- 1488 STANDARDIZED WBS/CBS coding structures known as "Omniclass" appear to be the most well organized
- 1489 and complete, forming the basis for adoption by Building Information Modeling. (BIM) While there are
- 1490 other competing standards, research indicates Omniclass is the best developed, based on Uniformat and
- 1491 Masterformat that started in the 1960s.

1492 OUTPUTS FROM UNIT 1- GOVERNANCE AND INTEGRATION

✓ Code of Ethics for Project Controls/PMO's

- 1494 To our knowledge, the ONLY project management standards-setting organization following the "Model
- 1495 Code of Ethics" created by the Society for Corporate Compliance and Ethics Professionals (SCCE) and
- 1496 ADAPTED for use by project professionals is the Guild of Project Controls.

✓ Integrated Asset, Portfolio, Program, and Project Methodology that WORKS

- 1498 As evidenced by the adoption by all the major international and nearly all national oil gas companies who
- 1499 have been using the fully integrated Asset, Portfolio, Program, and Project Management Methodology for
- 1500 65 years now, we can only recommend that unless someone comes up with another model that has been
- 1501 TESTED AND PROVEN to work that we start with the model shown in Figures 2, 9, 12 and 13.
- 1502 To our knowledge, the only two professional societies that have adopted this tested and proven model are
- 1503 AACE, with its Total Cost Management Framework, and the Guild of Project Controls, with its Compendium
- 1504 of Best Tested and Proven Practices, which formed the basis for this book.

✓ Standard Operating Procedures (SOPs) for Project Controls/PMOs

- 1506 Here is a Model Standard Operating Procedure developed by one of our Guild of Project Controls
- 1507 Certification students, Tijo Kurian, for SCHEDULING using the GAO's "Best Practices in Scheduling" as the
- 1508 benchmark or standard and applying CSI's Construction Manual of Practice as the basis to construct the
- 1509 specification. ²⁶

1493

1497

1505

1513

- 1510 For graduate students or practitioners wanting to write papers for AACE, Guild or Project Controls, or other
- 1511 certification programs just for personal satisfaction, we are actively seeking people to apply the standards
- 1512 referenced here to write model Specifications for the other Units as well.

✓ Technical Specifications for Project Control/PMO Deliverables

²⁶ Kurian, T. (2020). How to develop a MODEL Standard Operating Procedure (SOP) for Scheduling; PM World Journal, Vol. IX, Issue II, February.



Researched and Compiled by PTMC and Dr. Paul D. Giammalvo

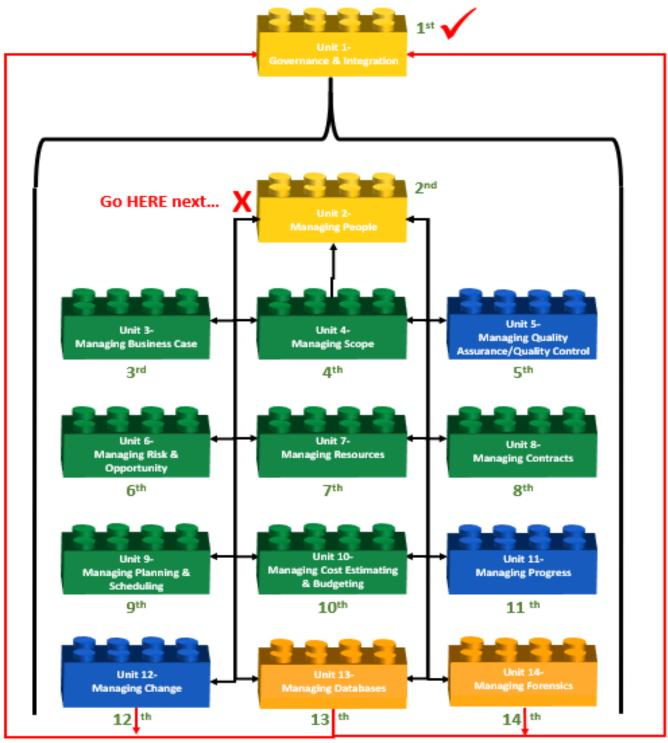
- 1514 Here is a Model Technical Specification developed by one of our Guild of Project Controls Certification
- 1515 students, Tijo Kurian, for SCHEDULING REQUIREMENTS using the GAO's "Best Practices Scheduling" as the
- 1516 benchmark or standard and applying CSI's Construction Manual of Practice as the basis to construct the
- 1517 specification. ²⁷
- 1518 For graduate students or practitioners wanting to write papers for AACE, Guild or Project Controls, or other
- 1519 certification programs just for personal satisfaction, we are actively seeking people to apply the standards
- 1520 referenced here to write model Specifications for the other Units as well.
- 1521 SUPPLEMENTAL/SUPPORTING REFERENCES FOR UNIT 1- GOVERNANCE AND INTEGRATION
- 1522 Moffett and Moore (2011) The Standard of Care: Legal History and Definitions: the Bad and Good News
- 1523 Holland, Kent (2011) Standard of Care for Design Professionals
- 1524 Goguen, Dave, JD (ND.) What is the "Standard of Care" in a Medical Malpractice Case?
- 1525 SUPPLEMENTAL TEMPLATES FOR UNIT 1- GOVERNANCE AND INTEGRATION
- 1526 Construction Specifications Institutes (CSI) Project Practice Guide, 3rd Edition (NOT FREE)
- 1527 CSI Construction Contract Administration Practice Guide (CCAPG) 2nd Edition (NOT FREE)
- 1528 CSI Construction Specifications Practice Guide (CSPG) (NOT FREE)
- 1529 Australian Government Department of Health (FREE)-
- 1530 Safety Culture Standard Operating Procedures (2020) (FREE)
- 1531 WikiHow (ND) "How to Write an SoP"
- 1532 US Environmental Protection Agency (2007) "How to Write an SOP"
- 1533 RELEVANT PRINCIPLES, PHILOSOPHIES, AND TENETS FOR UNIT 1- GOVERNANCE AND INTEGRATION
- 1534 The technical specifications in ANY contract should appear one time and place and one time only, and they
- 1535 should appear in the same place in every contract under a STANDARDIZED coding structure.
- 1536 IF the professional societies we belong to cannot or will not exemplify the values and beliefs they espouse,
- 1537 how can they expect their "member/owners to do so?
- 1538 Artificial Intelligence/Machine Learning FOR UNIT 1- GOVERNANCE AND INTEGRATION
- 1539 Marchese, Peter (ND) "The e-SPECS® BIM Process"
- 1540 Arcat Inc. (n.d.) "Spec Wizard."

World Journal, Vol. VIII, Issue XI, December https://pmworldlibrary.net/wp-content/uploads/2019/12/pmwj88-Dec2019-Kurian-how-to-write-a-model-scheduling-specification.pdf



Researched and Compiled by PTMC and Dr. Paul D. Giammalvo

1541 What can I do NEXT? What do you recommend?



All Feedback Using Double Loop Learning (Argyris & Schon)

Figure 35- Which Module is recommended NEXT?

